



Tables, Benches, Litter Receptacles, Grills, Bike Racks, Highway Towable Bleachers & Stages and so MUCH MORE!











# **Kay Park Recreation**

## **Table of Contents**

Ash/Trash Rec.:	
1100 2 1511	24
Litter Recept.	28-31
Snuffers	
Concrete Trash	36
Winsor Select	47
Recycled Plastic ·····	
Thermoplastic	57
Strap Steel ·····	58
Iron Valley	59
Bag Toss:	34
Benches:	
Concrete	38
Courtyard	42-43
Park Benches	45-46, 48-50, 53, 66-71
Aluminum Cast	45
Windsor Select	46
Thermoplastic	56
Strap Steel Amenities	
Iron Valley Amenitie	
Portable Benches	66-68
Stationary Benches	69-71
Player Benches	66-72
	61-65
Dicuciici 5.	
Bollards:	35
Car Stops	52
concrete site illimentales.	
Canoes:	92-93
Crowd Control:	72
Dog Park Equipment ······	26, 27, 40 , 41, 56, 57
<b>Drinking Fountains:</b>	
Grills & Fire Rings:	

Iron Valley:	59
Ladder Toss:	34
<b>Message Centers:</b>	
_	
<b>Pedal Boats:</b>	90-91
Perforated Steel:	56-57
<b>Pet Waste Stations:</b>	26
Park Pong:	34
Planters:	
Concrete	39
Windsor	46
Strap Steel	58
-	44
Shades (Bleacher/Du	
Snuffers:	
Solar Charge Station	
Strap Steel Amenities	
Tables:	
	4-14, 17, 37, 47, 49, 51, 55, 57
_	
Pedestal	
Concrete	
Windsor Sele	
Recycled Pla	
Perforated St	
Umbrellas:	
vvinusor Select Site A	Amenities: 46-47

## Our Guarantee:

Kay Park guarantees all materials and workmanship (except labor and transportation) for one year, excluding vandalism, misuse, and acts of God. Claim for defects must be filed within one year, accompanied by copy of original invoice or invoice number.

# Quick Ship Symbol

Look for this symbol to indicate Quick Ship items. Quick Ship items will ship in 7 business days from receipt of order. For quantities above 4 call for lead-time.

## 2 Day Shipping



Look for this symbol to indicate 2 day shipping items. For quantities up to approximately 4 only. Inquire for larger quantities.

# **Kay Park Recreation**

Kay Park Recreation has been a manufacturer of commercial outdoor furniture since 1954. We offer a large selection of park and playground equipment and commercial grade site furnishings, including outdoor tables, grills, benches, trash containers, drinking fountains, planters, umbrellas, bollards, shade canopies and bike racks. We have a complete line of bleachers and grandstands, as well as some outdoor athletic equipment, ADA products and a rental heavy-duty fiberglass pedal boat.

Please browse through our selection and feel free to contact us if you have any questions.

1-800-553-2476, sales@kaypark.com, www.kaypark.com



#### **Our Mission Statement:**

We do this to help you build and fulfill your vision of people friendly environments. One that invites people to stay, enjoy your space with new acquaintances, friends and family. Every place has different needs and we are here to help bring your needs to life. We see cities, parks, ball fields and your people spaces across America busy with people who are staying as long they wish because the amenities are comfortable, functional and inviting.

Every design choice, every material choice and product choice is challenged by the question "Is this people friendly". For decades, starting with our founder Keith Borglum, a good enough design has never been good enough. Our products are built to last so that the next time you are buying products, it is because you want new designs.



2090



#### **Frame Only Plus Hardware:**

J2G-6	Galvanized Frame for 6'	108 Lbs	\$238.00
J2G-8	Galvanized Frame for 8'	108 Lbs	\$238.00
J2G-12	Galvanized Frame for 12'	146 Lbs	\$386.00
J2C-6	Coated Frame for 6'	108 Lbs	\$238.00
J2C-8	Coated Frame for 8'	108 Lbs	\$238.00
J2C-12	Coated Frame for 12'	146 Lbs	\$386.00

Quick Ship Galvanized Frame ONLY\*





#### **Recycled Plastic Plank Table**

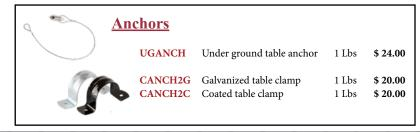
6J2GRRP	6' Galvanized Frame	261 Lbs	\$810.00
8J2GRRP	8' Galvanized Frame	333 Lbs	\$ 970.00
6J2CRRP	6' Coated Frame	261 Lbs	\$810.00
8J2CRRP	8' Coated Frame	333 Lbs	\$ 970.00





- 2 3/8" O.D. pipe
- Hot dip galvanized after fabrication or powder coated black.
- Center cleat holds top level.
- 1 5/16" O.D. Cross braces stabilize this extra heavy frame.
- Convenient walk-thru design and welded rigidity can stand up to rough use.
- This frame can be purchased as a frame set only, including hardware, or with your choice of planking to make a complete table.

American Made Quality You Can Trust



# **J2 Series Welded Frame Tables**







6J2GVP 8J2GVP 6J2CVP

6' Galvanized Frame 8' Galvanized Frame 6' Coated Frame 8' Coated Frame

265 Lbs \$917.00 333 Lbs \$ 1,134.00 265 Lbs \$917.00

333 Lbs \$1,134.00



WARNING: Cancer and Reproductive Harm www.P65Warnings.com



Shown: 6J2GW Wood

#### **Treated Southern Yellow Pine Wood Plank Table**

6J2GW 6' Galvanized Frame 215 Lbs \$ 369.00 8J2GW 8' Galvanized Frame 255 Lbs \$ 405.00 **12J2GW** 12' Galvanized Frame 386 Lbs \$ 693.00 6J2CW 6' Coated Frame 215 Lbs \$ 369.00 8J2CW 8' Coated Frame 225 Lbs \$ 405.00 12J2CW 12' Coated Frame 386 Lbs \$ 693.00



\* Quick Ship Galvanized Frame ONLY\*



#### Aluminum Plank Table

	***************************************		
6J2GA	6' Galvanized Frame	147 Lbs	\$ 656.00
8J2GA	8' Galvanized Frame	165 Lbs	\$ 737.00
12J2GA	12' Galvanized Frame	249 Lbs	\$ 1,088.00
6J2CA	6' Coated Frame	147 Lbs	\$ 656.00
8J2CA	8' Coated Frame	165 Lbs	\$ 737.00
12J2CA	12' Coated Frame	249 Lbs	\$ 1,088.00



Quick Ship Galvanized Frame ONLY\*



#### **Frame Only Plus Hardware:**


CIG-6	Galvanized Frame for 6'	79 Lbs	\$190.00
,	Galvanized Frame for 8'	79 Lbs	\$190.00
	Galvanized Frame for 12'	122 Lbs	\$319.00
CJC-6	Coated Frame for 6'	79 Lbs	\$190.00
CJC-8	Coated Frame for 8'	79 Lbs	\$190.00
CJC-12	Coated Frame for 12'	122 Lbs	\$319.00



Quick Ship Galvanized Frame ONLY\*



6CJGF	6' Galvanized Frame	207 Lbs	\$ 886.00
<b>8CJGF</b>	8' Galvanized Frame	245 Lbs	\$ 1,066.00
6CJCF	6' Coated Frame	207 Lbs	\$886.00
8CICF	8' Coated Frame	245 Lbs	\$ 1,066,00



WARNING: Cancer and Reproductive Harm www.P65Warnings.com



#### **Recycled Plastic Plank Table**

6CJGRRP	6' Galvanized Frame	258 Lbs	\$ 742.00
<b>8CJGRRP</b>	8' Galvanized Frame	298 Lbs	\$889.00
6CJCRRP	6' Coated Frame	258 Lbs	\$ 742.00
<b>8CJCRRP</b>	8' Coated Frame	298 Lbs	\$889.00





- 1 5/8" O.D. pipe
- Hot dip galvanized after fabrication or powder coated black.
- Center cleat holds top level
- 2" x 2" x 3/16" steel angles
- 1 5/16" OD Cross braces, stabilize the table
- Convenient walk-thru design and welded rigidity can stand up to rough use.
- This frame can be purchased as a frame set only, including hardware, or with your choice of planking to make a complete table.

Great Value!

#### **Anchors UGANCH** Under ground table anchor 1 Lbs \$ 24.00 **CANCH2G** Galvanized table clamp 1 Lbs \$ 20.00 CANCH2C Coated table clamp 1 Lbs \$ 20.00





Treated Southern Yellow Pine Wood Plank Table 6CJGW

**8CJGW** 12CJGW 6CJCW **8CJCW** 12CJCW 6' Galvanized Frame 199 Lbs \$ 315.00 8' Galvanized Frame 241 Lbs \$ 352.00 \$ 614.00 12' Galvanized Frame 362 Lbs 6' Coated Frame 199 Lbs \$ 315.00 8' Coated Frame 241 Lbs \$ 352.00 12' Coated Frame 362 Lbs \$614.00

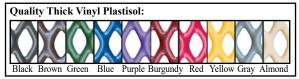


\* Quick Ship Galvanized Frame ONLY\*



#### Plastisol Plank (PVC) Table

6CJGVP	6' Galvanized Frame	243 Lbs	\$ 879.00
<b>8CJGVP</b>	8' Galvanized Frame	306 Lbs	\$ 1,097.00
6CJCVP	6' Coated Frame	243 Lbs	\$ 879.00
8CICVP	8' Coated Frame	306 Lbs	\$ 1,097.00



WARNING: Cancer and Reproductive Harm www.P65Warnings.com



#### Aluminum Plank Tahle

Alullill	Iuiii I iaiik Tadic		
6CJGA	6' Galvanized Frame	132 Lbs	\$ 581.00
<b>8CJGA</b>	8' Galvanized Frame	151 Lbs	\$ 667.00
12CJGA	12' Galvanized Frame	229 Lbs	\$ 1,017.00
6CJCA	6' Coated Frame	132 Lbs	\$ 581.00
<b>8CJCA</b>	8' Coated Frame	151 Lbs	\$ 667.00
12CJCA	12' Coated Frame	229 Lbs	\$ 1,017.00



\* Quick Ship Galvanized Frame ONLY\*



#### **Frame Only Plus Hardware:**

 682BG
 Galvanized Frame for 6' or 8'
 84 Lbs
 \$ 200.00

 682BC
 Coated Frame for 6' or 8'
 84 Lbs
 \$ 257.00



\* Quick Ship Galvanized Frame ONLY\*





#### **Recycled Plastic Plank Table**

62BGRRP	6' Galvanized Frame	257 Lbs	\$ 770.00
82BGRRP	8' Galvanized Frame	297 Lbs	\$ 924.00
62BCRRP	6' Coated Frame	257 Lbs	\$ 828.00
82BCRRP	8' Coated Frame	297 Lbs	\$ 970.00





• 2 3/8" O.D. Pre galvanized tube with a shiny clear coat standard.

Yellow

• 1 5/16" Cross braces stabilize this extra heavy frame.

Royal Blue

WARNING: Cancer and Reproductive Harm www.P65Warnings.com

- 10 ga. steel seat brackets
- 2" x 2" steel top angles
- Powder coated black, optional at extra cost.

• This frame can be purchased as a frame set only, including hardware, or with your choice of planking to make a complete table.

Extra heavy - duty!



# **2BG Series Bolted Frame Tables**



**Aluminum Plank Table** 

62BGA 6' Galvanized Frame 133 Lbs \$ 584.00 8' Galvanized Frame 82BGA 151 Lbs \$ 668.00 6' Coated Frame 62BCA 133 Lbs \$645.00 8' Coated Frame 151 Lbs 82BCA \$728.00

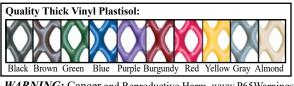


\* Quick Ship Galvanized Frame ONLY\*



#### 8' Galvanized Frame 305 Lbs 6' Coated Frame 244 Lbs

82BGVP \$1,099.00 62BCVP \$ 946.00 82BCVP 8' Coated Frame \$ 1,143.00 305 Lbs



WARNING: Cancer and Reproductive Harm www.P65Warnings.com



#### **Treated Southern Yellow Pine Wood Plank Table**

62BGW 6' Galvanized Frame 198 Lbs \$ 344.00 82BGW 8' Galvanized Frame 238 Lbs \$ 376.00 6' Coated Frame 198 Lbs 62BCW \$404.00 8' Coated Frame 82BCW 238 Lbs \$437.00



\* Quick Ship Galvanized Frame ONLY\*

# BG Series Bolted Frame Tables- 1 5/8" O.D. Galvanized Tube



#### **Frame Only Plus Hardware:**

68**B**G Galvanized Frame for 6' or 8' 79 Lbs \$ 147.00 **68BC** Coated Frame for 6' or 8' 79 Lbs \$ 203.00



\* Quick Ship Galvanized Frame ONLY\*





6BGW	6' Galvanized Frame	173 Lbs	\$ 278.00
8BGW	8' Galvanized Frame	212 Lbs	\$ 315.00
6BCW	6' Coated Frame	173 Lbs	\$ 338.00
8BCW	8' Coated Frame	212 Lbs	\$ 373.00



Quick Ship Galvanized Frame ONLY\*



• 1 5/8" O.D. Pre galvanized tube with a shiny clear coat standard.

221 Lbs

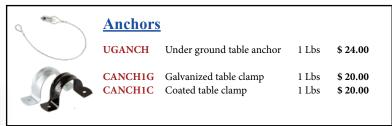
\$1,044.00

- 1 5/16" Cross braces stabilize this extra heavy frame.
- 2" x 2" Steel top angles

**8BCF** 8' Coated Frame

Fiberglass:

- Powder coated black, optional at extra cost.
- This frame can be purchased as a frame set only, including hardware, or with your choice of planking to make a complete table.



Commercial - duty economical price!







**8BGRRP 6BCRRP 8BCRRP** 

8' Galvanized Frame 6' Coated Frame 8' Coated Frame

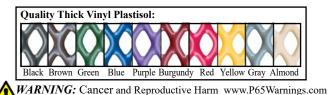
275 Lbs \$860.00 223 Lbs \$ 758.00 275 Lbs \$916.00



Shown: 6BGVP Yellow Seats Blue Top Vinyl Plastisol Plank

#### Plastisol Plank (PVC) Table

6BGVP 6' Galvanized Frame 219 Lbs \$823.00 8BGVP 8' Galvanized Frame 281 Lbs \$ 1,032.00 **6BCVP** 6' Coated Frame 219 Lbs \$880.00 8BCVP 8' Coated Frame 281 Lbs \$1,089.00





#### **Aluminum Plank Table**

6BGA 6' Galvanized Frame 108 Lbs \$515.00 8' Galvanized Frame 8BGA 126 Lbs \$ 599.00 6' Coated Frame 6BCA 108 Lbs \$ 576.00 8BCA 8' Coated Frame 126 Lbs \$659.00



\* Quick Ship Galvanized Frame ONLY\*





- 2 3/8" O.D. Pip
- ADA 24" Overhang 30" W and 29" H Clearance
- · Galvanized after fabrication or powder coated black
- Dual end ADA access
- Standard frame galvanized 'G' change to 'C' for powder coat

8J2G-UWC	8' Frame only	138 Lbs	\$ 302.00
8J2GW-UWC	8' Treated SYP Wood	282 Lbs	\$ 501.00
8J2GA-UWC	8' Aluminum	201 Lbs	\$ 795.00
8J2GF-UWC	8' Fiberglass	269 Lbs	\$ 1,014.00
8J2GVP-UWC	8' Vinyl Plastisol (PVC)	342 Lbs	\$ 1,077.00
8J2GRRP-UWC	8' Recycled Plastic	340 Lbs	\$ 1,018.00







#### End Access Table - 1 Wheelchair Space

- 2 3/8" O.D. Pipe
- ADA 24" Overhang 30" W and 29" H Clearance
- · Galvanized after fabrication or powder coated black
- 6' Seats with 8' Top
- Patented anti-tip extensions
- Standard frame galvanized 'G' change to 'C' for powder coat

8J2G-EWC	8' Frame only	106 Lbs	\$ 280.00
8J2GW-EWC	8' Treated SYP Wood	250 Lbs	\$ 434.00
8J2GA-EWC	8' Aluminum	169 Lbs	\$ 672.00
8J2GF-EWC	8' Fiberglass	237 Lbs	\$ 1,066.00
8J2GVP-EWC	8' Vinyl Plastisol (PVC)	310 Lbs	\$ 1,136.00
8J2GRRP-EWC	8' Recycled Plastic	308 Lbs	\$ 974.00



#### Side + End Access Table - 2 Wheelchair Spaces

- 2 3/8" O.D. Pipe
- ADA 24" Overhang 30" W and 29" H Clearance
- · Galvanized after fabrication or powder coated black
- Side Plus End Access
- Patented anti-tip extensions (pat#6116681)
- Standard frame galvanized 'G' change to 'C' for powder coat

8J2G-SEWC	8' Frame only	120 Lbs	\$ 366.00
8J2GW-SEWC	8' Treated SYP Wood	250 Lbs	\$ 467.00
8J2GA-SEWC	8' Aluminum	177 Lbs	\$ 682.00
8J2GF-SEWC	8' Fiberglass	255 Lbs	\$ 1,108.00
8J2GVP-SEWC	8' Vinyl Plastisol (PVC)	315 Lbs	\$ 1,139.00
8J2GRRP-SEWC	8' Recycled Plastic	300 Lbs	\$ 1,015.00

Plank Color Options For Page 12 & 13



Cancer and
Reproductive Harm
www.P65Warnings.com
Fiberglass & Vinyl Plastisol



# J2GWC Welded Frame Tables - 2 3/8" O.D Pipe



### Side Access Table - 1 Wheelchair Space



- 2 3/8" O.D. Pipe
- ADA 24" Overhang 30" W and 29" H Clearance
- Galvanized after fabrication or powder coated black
- Side Access
- Patented anti-tip extensions (pat#6116681)
- Standard frame galvanized 'G' change to 'C' for powder coat

See Page 22 & 25 For ADA Grills and Fire Rings!

A CONTRACTOR OF THE PARTY OF TH	<b>《公司》 《 图 图 图 图 图 图 图 图 图 图 图 图 图 图 图 图 图 图 </b>		A STATE OF THE STA
6J2G-SWC	6' Frame only	107 Lbs	\$ 300.00
6J2GW-SWC	6' Treated SYP Wood	213 Lbs	\$ 415.00
6J2GA-SWC	6' Aluminum	155 Lbs	\$ 580.00
6J2GF-SWC	6' Fiberglass	225 Lbs	\$ 842.00
6J2GVP-SWC	6' Vinyl Plastisol (PVC)	251 Lbs	\$ 941.00
6J2GRRP-SWC	6' Recycled Plastic	251 Lbs	\$ 822.00
8J2G-SWC	8' Frame only	107 Lbs	\$ 300.00
8J2GW-SWC	8' Treated SYP Wood	246 Lbs	\$ 438.00
8J2GA-SWC	8' Aluminum	167 Lbs	\$ 667.00
8J2GF-SWC	8' Fiberglass	252 Lbs	\$ 1,072.00
8J2GVP-SWC	8' Vinyl Plastisol (PVC)	311 Lbs	\$ 1,122.00
8J2GRRP-SWC	8' Recycled Plastic	305 Lbs	\$ 996.00

# Round ADA Table - 1 Wheelchair Space



- 1 5/8" O.D. Pipe
- ADA 24" Overhang 30" W and 29" H Clearance
- Standard frame powder coated black 'C'

Seats

RTRCFADA RTRCVPADA RTRCFVPSADA

Frame w/ Fiberglass top & seats Frame w/ Plastisol top & Seats Frame w/ Fiberglass top & Plastisol

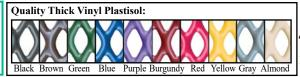
153 Lbs \$818.00 336 Lbs \$ 1,037.00 376 Lbs \$ 994.00



#### Plastisol:



Thicker, Softer Protection For Long-Lasting Durability.



**WARNING:** Cancer and Reproductive Harm www.P65Warnings.com Fiberglass & Vinyl Plastisol

# **Pedestal Tables**









#### 4SPT Series Table - 6" Square Tube Frame

- 6" Square Pedestal 2 1/2" square tube arms
- 48" Square Top
- Heavy center cross braces
- Powder coated black
- Surface mount add "SM" add \$36.00 to price
- Add \$40.00 for Galvanized Frame.

4SPTC	Frame only 48" x 48"	256 Lbs	\$ 579.00
<b>4SPTCW</b>	Treated SYP Wood 48" x 48"	367 Lbs	\$ 869.00
<b>4SPTCA</b>	Aluminum 48" x 48"	321 Lbs	\$ 904.00
<b>4SPTCF</b>	Fiberglass 48" x 48"	391 Lbs	\$ 1,139.00
<b>4SPTCVP</b>	Vinyl Plastisol (PVC) 46" x 46"	393 Lbs	\$ 1,262.00
<b>4SPTCRP</b>	Recycled Plastic 48" x 48"	435 Lbs	\$ 1,058.00

#### Octagon Top Table - 6" Square Tube Frame

- 6" Square Pedestal 2 1/2" square tube arms
- 48" Square Top
- Heavy center cross braces
- · Powder coated black
- Surface mount add "SM" add \$36.00 to price
- Add \$40.00 for Galvanized Frame.

<b>4SPTCFO</b>	Fiberglass 48" x 48"	396 Lbs	\$ 1,163.00
<b>4SPTCVPO</b>	Vinyl Plastisol (PVC) 46" x 46"	398 Lbs	\$ 1,286.00



#### **6SPT Series Table**

- 6" Square Pedestal 2 1/2" tube arms
- Surface mount add "SM" add \$36.00 to price
- Add \$50.00 for Galvanized Frame.

6SPTC	Frame only	212 Lbs	\$ 511.00
6SPTCW	6' Treated SYP Wood	332 Lbs	\$ 723.00
6SPTCA	6' Aluminum	264 Lbs	\$ 764.00
6SPTCF	6' Fiberglass	343 Lbs	\$ 1,065.00
6SPTCVP	6' Vinyl Plastisol (PVC)	378 Lbs	\$1,193.00
6SPTCRRP	6' Recycled Plastic	430 Lbs	\$1,191.00



#### RSPTGVP Series- Round Vinylast Plastisol Table

- 6" Square Pedestal 2 1/2" square tube arms
- · Powder coated black
- Surface mount add "SM" add \$36.00 to price
- Add \$40.00 for Galvanized Frame.

 RSPTCVP
 Plastisol - Single Post
 402 Lbs
 \$1,362.00

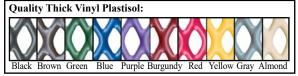
 RSPTCF
 Fiberglass - Single Post
 402 Lbs
 \$1,220.00

 RSPTCVPADA
 ADA
 380 Lbs
 \$1,326.00



#### Plank Color Options For Page 14 & 15







\$ 1,121.00

\$ 1,121.00

\$ 1,037.00

\$1,037.00



#### RTRVP Series Table - Round Vinylast Plastisol

- 1 5/8" O.D. Pipe
- 48" Diameter Top
- PVC coated #9 expanded metal
- Frame galvanized after fabrication or powder coated black
- Umbrella hole



Black Frame 354 Lbs 354 Lbs Galv. Frame Black Frame ADA 336 Lbs Galv. Frame ADA 336 Lbs

Than Thermoplastic



#### RTRF Series Table - Fiberglass

- 1 5/8" O.D. Pipe
- 48" Diameter Top
- Fiberglass top & seats coated with Ultragel
- Frame galvanized after fabrication or powder coated black
- Umbrella hole add- "HL" to model number

RTRCF	Black Frame	255 Lbs	\$872.00
RTRGF	Galv. Frame	255 Lbs	\$872.00
RTRCFADA	Black Frame ADA	180 Lbs	\$818.00
RTRGFADA	Galv. Frame ADA	180 Lbs	\$818.00



#### RTRFVPS Series Table - Fiberglass/Vinylast Plastisol

- 1 5/8" O.D. Pipe
- 48" Diameter Top
- Fiberglass top coated with Ultragel
- PVC seats coated #9 expanded metal
- Frame galvanized after fabrication or powder coated black
- Umbrella hole add- "HL" to model number

Black Frame

Galv. Frame

RTRCFVPS	Black Frame	402 Lbs	\$ 1,065.00
RTRGFVPS	Galv. Frame	402 Lbs	\$ 1,065.00
RTRCFVPSADA	Black Frame ADA	376 Lbs	\$ 994.00
RTRGFVPSADA	Galv. Frame ADA	376 Lbs	\$ 994.00

RTR3CFVPS 36" Top Table - Fiberglass/Vinylast Plastisol

235 Lbs

235 Lbs



Customize Your Tables Call For Pricing

### Fiberglass: Forest Green Yellow White Champagne Shamrock

**WARNING:** Cancer and Reproductive Harm www.P65Warnings.com

RTR3CFVPS

RTR3GFVPS

Umbrella Stabilizer Brace on Round table frames.



\$ 947.00 \$ 947.00

# **Square, Octagon Tables and Back Rests**



#### 4SJ Series- 15/8" O.D. "J" Style Frame

- 1 5/8" O.D. Pipe
- · Heavy center cross braces
- Frame galvanized after fabrication 'G' or powder coated black 'C'
- Fiberglass umbrella hole add-"HL" to model number

4SJC	Frame Only	108 Lbs	\$ 368.00
4SJCW	SYP Wood- 48"x48"	234 Lbs	\$ 637.00
4SJCA	Aluminum- 48"x48"	168 Lbs	\$ 756.00
4SJCF	Fiberglass- 48"x48"	238 Lbs	\$ 935.00
4SJCVP	Vinyl Plastisol (PVC)	349 Lbs	\$ 1,088.00
4SJCRP	Recycled Plastic	338 Lbs	\$ 933.00



#### Octagon Top- 1 5/8" O.D. "J" Style Frame

- 1 5/8" O.D. Pipe
- Heavy center cross braces
- Frame powder coated black 'C'
- Fiberglass umbrella hole add- "HL" to model number

<b>4SJCFO</b>	Fiberglass 48" x 48"	243 Lbs	\$ 935.00
4SJCVPO	Vinyl Plastisol (PVC) 46" x 46"	354 Lbs	\$ 1,128.00



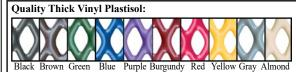
#### Oval Table- Vinyl Plastisol

- 1 7/8" O.D. Pipe Frame
- No. 9 expanded metal
- · Entire table is plastisol coated

**6OVPT** 6' Oval Table 255 Lbs \$ **1,133.00** 







### Backrests- Optional

• One pair of brackets with one 36" long backrest plank.

BackrestW	Treated SYP Wood	36 Lbs	\$ 86.00
BackrestA	Aluminum	30 Lbs	\$ 116.00
BackrestF	Fiberglass	40 Lbs	\$ 128.00
BackrestVP	Vinyl Plastisol (PVC)	30 Lbs	\$ 183.00
BackrestRP	Recycled Plastic	43 Lbs	\$ 129.00





#### Rectangle Child Size- 15/8" O.D.

- 1 5/8" O.D. Pipe Frame
- Plastisol coated 3/4" No. 9 expanded metal
- · Choose powder coat frame: black, blue, red, yellow or green

 4CSVPT
 4' Table
 140 Lbs
 \$718.00

 6CSVPT
 6' Table
 175 Lbs
 \$896.00

 8CSVPT
 8' Table
 198 Lbs
 \$1,098.00

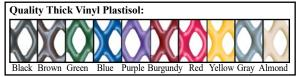


#### Square Child Size- 48" Square

- 1 5/8" O.D. Pipe Frame
- Plastisol coated 3/4" No. 9 expanded metal
- · Choose powder coat frame: black, blue, red, yellow or green

CS4SJCW	48" Sq. Syp Wood	224 Lbs	\$ 603.00
CS4SJCA	48" Sq. Aluminum	158 Lbs	\$728.00
CS4SJCF	48" Sq. Fiberglass	228 Lbs	\$ 934.00
CS4SJCVP	46" Sq. Vinyl Plastisol	239 Lbs	\$ 1,087.00
CS4SJCRP	48" Sq. Recycled Plastic	292 Lbs	\$ 932.00







#### Round Vinyl Plastisol Child Size- 15/8" O.D.

- 1 5/8" O.D. Pipe Frame
- Plastisol coated 3/4" No. 9 expanded metal
- Choose powder coat frame: black, blue, red, yellow or green

 CSRTRGVP
 48" Dia top Galv. Frame
 325 Lbs
 \$1,119.00

 CSRTRCVP
 48" Dia top Pwder Coated
 325 Lbs
 \$1,119.00




Impact Absorbing, Kid Friendly Coating!

#### Round Fiberglass Child Size- 1 5/8" O.D.

- 1 5/8" O.D. Pipe Frame
- · Fiberglass top & seats coated with Ultragel
- · Choose powder coat frame: black, blue, red, yellow or green

CSRTRGF 48" Dia top Galv. Frame 169 Lbs \$855.00 CSRTRCF 48" Dia top Powder Coated 169 Lbs \$855.00





Cancer and
Reproductive Harm
www.P65Warnings.com
Fiberglass & Vinyl Plastisol

# **Umbrellas**



#### **Patio Umbrellas Wind Resistant**

- 6 or 8 fiberglass ribs
- 3/8" Dia.
- 7 1/2' and 9' diameter
- 1 1/2" 2 piece aluminum pole white or bronze finish .065 wall thickness
- · Crank lift mechanism included
- No Tilt

 UHM70C
 7 1/2' Spun Acrylic, crank lift
 16 Lbs
 \$ 169.00

 UHM90C
 9' Spun Acrylic, crank lift
 17 Lbs
 \$ 194.00

Olefin Fabric Colors











#### **Garden Valance 6 Rib Wind Resistant**

- 6 fiberglass ribs
- 3/8" Dia.
- 7 1/2' diameter
- 1 1/2" 2 piece aluminum pole white or bronze finish .065 wall thickness
- Texilene Fabric
- Crank mechanism
- No Tilt

**UVFL7-TC** 7 1/2 ft Texilene crank 15 Lbs \$ 148.00

Colors:



Blue



Blue













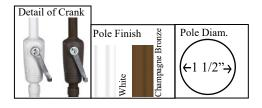
#### **Market Octagon 8 Rib Wind Resistant**

- · 8 fiberglass ribs
- 1/2" Diam.
- 7 1/2', 9' or 11' diameter 1 1/2" 2 piece aluminum pole white or bronze finish .080 wall thickness
- · Crank, push up or pulley and pin
- · No Tilt

UOM7MC 7 1/2' Marine grade fabric, crank 17 Lbs \$ **345.00** UOM7MU 7 1/2' Marine grade fabric, push up 17 Lbs \$ 345.00 UOM9MC 9' Marine grade fabric, crank 19 Lbs \$ 406.00 9'Marine grade fabric, pulley & pin UOM9MP 19 Lbs \$ **422.00** UOM11MP 11'Marine grade fabric, pulley&pin 20 Lbs \$ 508.00

Marine Grade Fabric Colors:










Detail of Hub

#### **Commercial Ultra Heavy Wind Resistant**

- 8 fiberglass ribs
- 1/2" Dia.
- 8', 9' or 11' diameter
- 1 1/2" 1 piece aluminum pole white or bronze finish .125 wall thickness
- Push up or pulley and pin
- No Tilt

ULP7MU	8' Marine grade fabric, push up	15 Lbs	\$ 479.00
ULP9MU	9' Marine grade fabric, push up	17 Lbs	\$ 565.00
ULP11MP	11' Marine grade fabric, pulley & pin	26 Lbs	\$ 645.00

Marine Grade Fabric Colors:



Note: Alternating colors are available. Add "A" to model and 10% to price.



5 Year no fade fabric warranty!





Detail of Hub

#### Wind Resistant Umbrellas

Specially designed for windy conditions. A wind vent in the top lets air out and 'fishing pole type fiberglass ribs will flex with the wind, but do not break! They come with powder coated aluminum poles. Tops are easily changed - buy- extra tops to quickly change your color scheme! Ask rep for pricing.

# **Umbrellas & Umbrella Bases**





WARNING: Cancer and Reproductive Harm www.P65Warnings.com

#### Fiberglass Umbrellas

- · Weather-resistant fiberglass
- 7 1/2 ft diameter
- 1 1/2" Pole
- · Ultragel coating 20 mils UV inhibitors

**UF** Fiberglass w/pole swivels 81 Lbs \$499.00

#### **Concrete Bases**

- 19" diameter
- 7 1/2' and 9' diameter umbrellas only
- · Powder coated black finish
- 14" sleeve height 1 1/2"- 1 3/4" diameter

UBCWWhite concrete base50 Lbs\$65.00UBCCBronze concrete base50 Lbs\$65.00UBCBBeige concrete base50 Lbs\$65.00




\*This base does not fit under Thermoplastic or Hex Tables\*

#### **Heavy-Duty Steel Bases**

- 30" square thick steel
- · Black powder coat finish over galvanized steel
- 12 1/2" sleeve height 2" diameter

 UBSL30
 Umbrella base
 200 Lbs
 \$551.00

 UBSL30W
 Umbrella base w/wheels
 210 Lbs
 \$632.00



#### **U Brace Umbrella Anchor**

- Prevents umbrella from coming out
- No maintenance
- · Attaches to umbrella pole underneath table top
- · Stainless steel
- · Ships UPS

UBRACE Anchor 2 Lbs \$29.00





392 Sq. Inch Cook Sp.

360° Rotation

4 Position Cooking Surface

2 3/8" or 3 1/2" Pedestal



**SBD60035** 

- Dual 302 Sq. Inch Cook Surface
- 1/2" Rods on 1" Centers
- 3/16" Steel Body
- 3 1/2" Galvanized Pedestal
- Rotates 360 Degrees
- Optional Utility Shelf
- Dual 4 Position Cook Surface
- Vandal Resistant
- High Heat Paint or Hot Dip Galvanized Fire box

SBD60035 Standard (3 1/2") Ped. UT Optional utility shelf

3 1/2" Pedestal

10 Lbs



Dual 302 Sq. Inch Cook Sp.

360° Rotation Dual 4 Position Cooking Surface

### **SB400**

- 392 Sq. Inch Cook Surface 14"x28"
- 1/2" Rods on 1" Centers
- 3/16" Steel Body 2 3/8" or 3 1/2" Galvanized Pedestal Rotates 360 Degrees
- Optional Utility Shelf
- 4 Position Cook Surface
- Vandal Resistant
- High Heat Paint

Standard (2 3/8") Ped. **SB400** 101 Lbs \$ 214.00 SB40035 Grill with 3 1/2" Ped. 110 Lbs \$ 235.00 Optional utility shelf 10 Lbs \$ 21.00



**SB16FI Flat Iron Grill** 

- 300 Sq. Inch Cook Surface 15"x20"
- 3/16" Steel Body
- 2 3/8" or 3 1/2" Galvanized Pedestal
- Rotates 360 Degrees
- Optional Utility Shelf
- 4 Position Cook Surface
- Vandal Resistant
- · High Heat Paint

SB16FI Standard 2 3/8" Ped. SB16FI35 Grill with 3 1/2" Ped. UT Optional utility shelf

88 Lbs

10 Lbs

79 Lbs \$197.00

\$ 218.00

\$ 21.00

4 Position Cooking Surface

2 3/8" or 3 1/2" Pedestal

Cooking Surface Cut From Single Piece of 5/16" Steel Plate

> Entire Page *WARNING*: Cancer and Reproductive Harm www.P65Warnings.com



Call For Your Personalized Grates!

# **Pedestal Grills**





- 300 Sq. Inch Cook Surface 15"x20"
- 1/2" Rods on 1" Centers
- 3/16" Steel Body
- 2 3/8" or 3 1/2" Galvanized Pedestal

SB16	Standard (2 3/8") Ped.
SB16G	Galv. body
SB1635	3 1/2" Ped.
SB1635G	3 1/2" Ped. & gal. body
UT	Optional utility shelf
UTG	Optional galv. utility shelf

- Rotates 360 Degrees
- Optional Utility Shelf
- 4 Position Cook Surface
- Vandal Resistant
- High Heat Paint or
- · Hot Dip Galvanized Fire box

79 Lbs	\$ 174.00
79 Lbs	\$ 232.00
88 Lbs	\$ 195.00
88 Lbs	\$ 254.00
10 Lbs	\$ 21.00
10 Lbs	\$ 24.00



- 300 Sq Inch Cook Surface 15"x20"
- 1/2" Rods on 1" Centers
- 3/16" Steel Body
- 2 3/8", or 3 1/2" O.D. Galvanized Pedestal
- Rotates 360 Degrees
- Easy Swivel Cook Surface
- · High Heat Paint

2 3/8" Pedestal Grill 80 Lbs \$ 215.00 SB16ADA SB16ADA3.5 3 1/2" Pedestal Grill 89 Lbs \$ 239.00



Grate 28"-34"

ADA Pedestal Grill

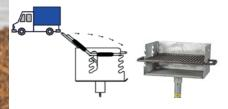




#### SF16 Grill

· All the features of the SB16 with the added feature of a flip back cook surface.

SF16	Standard (2 3/8") Ped.	79 Lbs	\$ 177.00
SF16G	Galv. body	79 Lbs	\$ 235.00
SF1635	3 1/2" Ped.	88 Lbs	\$ 199.00
SF1635G	3 1/2" Ped. & gal. body	88 Lbs	\$ 257.00
UT	Optional utility shelf	10 Lbs	\$ 21.00
UTG	Optional galv. utility shelf	10 Lbs	\$ 24.00





# *Hot Dip Galvanized Body* SB16 and SF16 only are available

with hot dip galvanized body. Cooking grate coated with black high heat paint. Please add "G" to model number.



Grill Cover

Black Vinyl Cover with drawstring closure fits standard pedestal grills.

PGCOVER 2 Lbs \$ 42.00



**Utility Shelf**Utility Shelf - 8" x 20" x 3/16" bolts onto rear. Available for grills above. Model "UT" is painted black and model "UTG" is galvanized. Not available for ADA Pedestal SB16ADA



#### **Surface Mount**

To add surface mount to any grill on this page add "SM" to model number and \$20 to price.





# **Room to Cook Enough Food For a Family Reunion!**





- 1008 Sq Inch Cook Surface 28"x36"
- 1/2" Rods on 1" Centers
- 3/16" Steel Body
- 6" Square Pedestal (Anchors Included)
- 10"x28" Bolt On Utility Shelf
- 2 Separately Adjustable Cook Surfaces
- High Heat Paint

SB3628U Standard (6" sq ped) SM 246 Lbs \$ 521.00 SB3628UIG In ground mount 266 Lbs



# \$ 559.00

#### SPD450 - Large Group Grill

- 1368 Sq Inch Cook Surface 38"x36"
- 1/2" Rods on 1" Centers
- 3/16" Steel Body
- 6" Square Pedestal (Anchors Included)
- 12"x36" Bolt On Utility Shelf
- Adjustable 4 Position Fire Grate
- Flip up Grates for Easy Fire Building
- High Heat Paint

SPD450 Standard w/1 shelf SM 460 Lbs \$ 906.00 **SPD450IG** In ground mount 460 Lbs \$ 947.00 29 Lbs Additional shelf SPDUT \$43.00





- XB16 Small Group Grill
   860 Sq Inch Cook Surface 18"x 48"
- 1/2" Rod on 1" Centers
- 3/16" Steel Body
- Two 2 3/8" O.D. Galvanized In Ground Posts
- 4 Position Adjustable Cook Surface
- High Heat Paint

XB16 Standard (2 peds) IG 197 Lbs \$ 448.00 XB16SM Surface Mount 177 Lbs \$ 484.00



# **Covered Grills & Hot Ash**







Shown with Optional Warming Basket



#### **Covered Grills**

- 320 or 500 Sq. In Cook Surface
- 1/2" dia. Non removable steel cooking grates
- 14 ga. Sheet Steel
- 10 ga. steel plate fire box
- 11 ga. steel end panels
- 360 degree rotation heat and smoke control
- 3 1/2" O.D. pedestal
- High heat, non-toxic, black enamel
- · Utility Shelf included

ECG1929 320 Sq. in 19.5"x29.25"x16.5" 155 Lbs **\$516.00** ECG1941 500 Sq. in 19.5"x41.5"x16.5" 198 Lbs \$672.00 **ECPCB** Optional portable casters 29 Lbs \$ 95.00 ECQB29 Optional warming basket 16 Lbs \$45.00 ECQB41 Optional warming basket 12 Lbs \$ 55.00





WARNING: Cancer and Reproductive Harm www.P65Warnings.com



#### **Ash Shovel**

ASHSHOVEL Ash Shovel 1 Lbs \$ 19.00



Recommended for any public picnic grounds where charcoal grills are being used!



#### **Steel Coal Ash Receptacle**

- 23" Square top funnels to 12"
- Holds 32 gallon trash
- Or let goals fall to concrete slab

23" Square Recpt.	90 Lbs	\$ 382.00
32 Gal Galv. Can 25 gauge	15 Lbs	\$ 74.00
Surface mount	5 Lbs	\$ 16.00
Ground Anchors	3 Lbs	\$ 20.00
	32 Gal Galv. Can 25 gauge Surface mount	32 Gal Galv. Can 25 gauge 15 Lbs Surface mount 5 Lbs



#### **Hot Ash Receptacle**

- 22"sq. x 35" tall
- Welded steel bars on top
- Select color and texture when ordering


Permastone Durabrite

Smooth,

Select Texture: Select Color: Dove Gray, Light Sand Blast, Terra Cotta, Light Brown

or Sand Tan

**CHAR2235** 650 Lbs \$515.00





Tilt Back Anchors **UFR30 "The Ultimate" Fire Ring** 

12" High Sides

- 300 Sq. Inch Cook Surface 15"x20"
- 1/2" Rods on 1" Centers
- 30" Diameter
- 12" High Sides
- Grate Swings 180 Degrees
- Integrated Utility Shelf
- Cool Spring Handles
- Vandal Resistant

Grate adjust-ability means you can put the heat where you want it!

> High Heat Paint & Rust-Resistant Black Enamel

UFR30TB **UFR30SAS** UFR30 Spade anchors

UFR30 Tilt back staples

UFR30 Creates the Ultimate

Cooking Experience!

116 Lbs \$ 306.00 121 Lbs \$ 328.00

30" Diameter



Flip - Up Grate Flips out of the way!

69 Lbs \$ 153.00

74 Lbs \$ 177.00

88 Lbs \$ 168.00

Unit

#### FR30 Fire Ring

- 300 Sq. Inch Cook Surface 15"x20 grate
- 1/2" Rods on 1" Centers
- 30" Diameter
- 3/16" thick steel
- "TB" = tilt back hinges
- "SAS" = spade anchors
- Cool Spring Handles
- · 4 Heights Available

FR730TB 7" High tilt back staples FR730SAS 7" High spade anchors FR930TB 9" High tilt back staples FR930SAS 9" High spade anchors FR1130TB 11" High tilt back staples FR1130SAS 11" High spade anchors FR1830WCSAS 18" High Sides ADA Compliant fire ring

95 Lbs \$ 192.00 105 Lbs \$ 206.00 116 Lbs \$ 215.00 130 Lbs \$ 285.00





**WARNING:** Cancer and Reproductive Harm www.P65Warnings.com



34" Diameter

6" High Sides (18" High Sides for ADA)

4 Adjustable Cooking Heights

Reinforcing Angle Across Pit

Cool Spring Handles

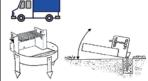
Vandal Resistant

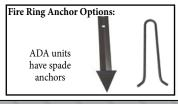
High Heat Paint & Rust-Resistant Black Enamel

AFG80WCSAS is ADA compliant

AFG80TB AFG80 Tilt back staples AFG80SAS

91 Lbs \$ 198.00 AFG80 Spade anchors AFG80WCSAS ADA Compliant fire ring 167 Lbs \$ 303.00





86 Lbs \$ 174.00

# Dogipot Pet Waste Disposal System - 2 Year Ltd Warranty

Station





- Forest Green Poly Dispenser
- Forest Green 10 gal Poly Trash Receptacle
- Snap on Lid (holds bag in place) 2" x 2" x 4'-8' poly telescopic mounting post with installation hardware
- Clearly Printed Instructions on Top
- Locked Bottom Compartment
- Aluminum DOGIPOT Pet Sign (Choice of On or Off leash)
- 2 Litter Bag Rolls @ 200 Bags Each
- 50 Ten Gal. Trash Liner Bags
- Mounting Hardware

KDP1010 Poly station, complete 23 Lbs \$276.00

#### **Dogipot Pet Station**

- 15.5" x 9.4" x 3.25" Aluminum Bag Dispenser
- Locking Front Access Panel
- Clearly Printed Instructions
- "Please clean up after your dog"
- 2 Rolls (200 ea.)
- 8' Telescoping Gal. Steel Post for Direct Bury
- 10 Gallon Steel Trash Receptacle with Lid 50 Heavy-duty Drawstring Trash Liner Bags
- 12" x 18" Aluminum DOGIPOT Pet Sign (Choice of On or Off leash)

Pet station, complete



 $D_{ispen_{ser}}$ 

 $\vec{o}_{nly}$ 



Dogipot Header Station

- Aluminum DOGIPOT Pet Sign (Choice of On or Off leash)
- 15.5" x 9.4" x 3.25" Aluminum Bag Dispenser
- 12 Gauge Aluminum
- Powder Coated Forest Green
- Clearly Printed Instruction on Top
- 4-100ČT Cards
- 10 Gallon Steel Trash Receptacle with stainless steel lid. (Can be upgraded to include the all Aluminum Trash)
- Box of 50 Count Liner Trash Bags
- Mounting Hardware

62 Lbs \$418.00 KDP1003HP Junior Header Station 29 Lbs \$435.00 KDP1003HPBLK Black Header Station 29 Lbs \$435.00

#### **Dogipot Poly-Dispenser Only**

- 17" x 9.4" x 3.25" Poly Bag Dispenser
- Locking Front Access Panel
- Forest Green 2.5 mm Poly Dispenser Clearly Printed Instructions on Top
- 2 Diamond Bag Dispenser Slots
- 400 Litter Bags Installed
- Mounting Hardware

KDP1007 Poly, dispenser only 6 Lbs \$92.00

#### **Dogipot-Dispenser Only**

- 15.5" x 9.4" x 3.25" Aluminum Bag Dispenser
- Locking Front Access Panel

KDP1003BLK Black Complete Station

- Clearly Printed Instructions
- "Please clean up after your dog"
- 400 Litter Bags Installed
- Mounting Hardware

KDP1002 Junior, dispenser only 8 Lbs \$116.00

#### **Dogipot Header-Dispenser Only**

- 15.5" x 9.4" x 3.25" Aluminum Bag Dispenser
- Locking Front Access Panel
- 12 Gauge Aluminum
- Powder Coated Forest Green
- Clearly Printed Instruction on Top
- 4-100CT Cards
- Mounting Hardware

KDP1002HP Junior, dispenser only 9 Lbs \$124.00



Brown litter bags come in 10, 20 or 30 roll cases of 200 ct each roll. (10 roll case is 2,000 total bags, less than 5 cents each!)

KDP1003

KDP140210 12 Lbs \$91.00 KDP140220 24 Lbs \$172.00 KDP140230 36 Lbs \$254.00



62 Lbs **\$418.00** 

#### <u>Header Packs</u>

- Fits header dispenser
- 100 Bags per Header Pack
- 20 Header Packs Per Case
- Clearly Printed Instructions on each header pack
- Perforated Tear Away Bag

KDP1402HP20 1 Header Case 10 Lbs \$97.00



Trash liner bags - 50 Heavy-duty 10 gallon drawstring bags. (50 total bags, less than 44 cents each!) KDP1404



#### **Mutt Mitt Refill Card**

Mutt Mitt Refills - 10 cards per case, 80 Mitts stapled to a card. (800 Mitts). Each of 2 plys 1.0 mil thick. Made in U.S.A.

**MMREFILLS** 

18 Lbs \$79.00

More Mutt Mitt Online!



# Triple Hoop Jump • 46"L x 39"H • 3 Hoops 1 Hoops

- 1/2" Rods
- Puppy, Kay and Doghouse Logos Powder Coated Frame



#### **Double Hoop Jump**

- 46"L x 34" H 2 Hoops 1/2" Rods

- Puppy and Kay Logos Powder Coated Frame



#### **Dog Tunnel**

- HDPE with UV Stabilizer 12" Galvanized tie down stakes
- Aluminum Anchors Outside 37"H x 41"W x 61"L
- Flat Tunnel Bottom w/Traction Panels
- Material is resistant to most chemical to make clean up is easy.



Colors

Blue Red

A. 3 Hoop Jump	20 Lbs	K9P3H	\$ 333.00
B. 2 Hoop Jump	18 Lbs	K9P2H	\$ 259.00
C. Dog Tunnel	105 Lbs	K9PDT	\$ 1,152.00
D. Dog Peak Ramp	254 Lbs	K9PDR	\$ 1,544.00
E. Leash Post	32 Lbs	K9PLP	\$ 202.00
F. Platform	82 Lbs	K9PPT	\$ 389.00
G. Fire Hydrant	46 Lbs	K9PFH	\$ 352.00





#### Dog A Ramp

- 118"L x 28" W x 40"H 1 1/2" X 3/16" Steel Angle Plank Support 1 5/8" Tubular Uprights Black Powder Coated Frame



#### E. **Leash Post**

- 36" High 2 3/8" Steel Tube
- 1/2" Rod Leash Holder
- Surface mount plate w/stakes Powder Coated Frame



#### **Platform**

- 36" Square x 12" High
  Cedar Recycled Plastic Planks
  1 1/2"x 3/16" Steel Angle Plank Support
  1 5/8" Tubular Uprights
  Black Powder Coated Frame



# Fire Hydrant • 25"H X 16"W

- 6" Round Steel Tube
- 4" Round Arms
- Red Powder Coated

Leash Post

Colors Blue

Red

# **Litter Receptacles**



#### 132 LR Series

32 gal each

Frame Only

- Engraved tops
- 2" x 4" slats available

Southern Yellow Pine Slats

Recycled Plastic Slats

#### Recycled plastic or

- Pressure Treated Yellow Pine
- · Lids & Liners sold separately

Freestanding

132LRP 36 Lbs \$92.00 132LRSYPP 98 Lbs \$247.00 132LRRPP 102 Lbs \$406.00

**Surface Mount** 132LRSM 39 Lbs \$127.00 132LRSYPSM 111 Lbs \$284.00 132LRRPSM 105 Lbs \$443.00

In Ground **132LRIG** 42 Lbs \$108.00 132LRSYPIG 114 Lbs 132LRRPIG 108 Lbs

\$258.00 \$415.00











Galvanized Dome Lid DLG55 23 3/4" ID, 12 Lbs \$166.00



**DLMP32-55** Grey 24" ID,10 Lbs Brown \$99.00 Black



**CP32** 11 Lbs \$36.00





230 Lbs \$ 1,585.00

\$58.00

6 Lbs



3 Lbs \$11.00



#### **Triple Round Bin Recycling Center w/post**

- 96 Gallon Total
- 32 gal each
- Engraved tops
- 1" x 4" slats available

3-Round Center w/post JP32LINER 32 gal, Liner

· Gray, Cedar and Green

· Recycled post included · Liners sold separately

Recycled Plastic:

Green Cedar Gray





### **Square Bin Recycled Plastic Recycling Container**

- 32 gal
- Engraved tops
- 1" x 4" slats
- · Gray, Cedar and Green
- · Liners sold separately

JP32SRC

- Specify Glass, Cans, Bottles Paper, Plastic, etc.
- Place multiple squares side by side to create a recycling center

32 Gallon Receptacle 90 Lbs \$487.00 JP32LINER 32 gal. Liner 6 Lbs \$58.00



Recycling Do Your Part Keep It Green

#### **CPW Can Posts**

CPW timber canpost is a 6" x 6" post in a treated pine or recycled plastic post for direct bury. Powder coated steel arms support cans at handle and bottom. Chains are provided to prevent loss of lid. Holds 32 or 20 gallon cans that are sold separately.

CPW-S	Single side wood holder	56 Lbs	\$99.00
CPW-D	Double side wood holder	62 Lbs	\$ 128.00
CPH-D	Double side hardware only	20 Lbs	\$72.00
CPRP-S	Single side recycled plastic holder	71 Lbs	\$ 178.00
CPPR-D	Double side recycled plastic holder	77 Lbs	\$ 219.00
CPH-S	Single side hardware only	10 Lbs	\$37.00
CG32	32 Gallon Can	13 Lbs	\$69.00
CG32LID	32 Gallon Lid	3 Lbs	\$11.00
CG20	20 Gallon Can	11 Lbs	\$66.00
CG20LID	20 Gallon Lid	3 Lbs	\$9.00



#### **Tippy Trash**

- 52 Gallon
- 2-3/8" O.D.
- Powder Coated Steel
- TT52IG 52 Gal. In Ground 110 Lbs \$491.00 TT52SM 52 Gal. Surf. Mt 100 Lbs \$491.00 TT52LID 27 Inner Dome Lid 12 Lbs \$139.00
- Unlock and tip
- Custom lettering on solid band
- Black, Brown, or Green











#### **Steel Mesh Basket**

Designed to withstand constant use and harsh weather conditions. See-through mesh means they don't blow over easily in strong winds and the tapered design permits nesting for storage. These baskets will hold up to 52 gallons of trash in a light weight basket which is ideal for high traffic area where trash must be emptied often. These units feature reinforced steel edges and bottom drain holes. Specify your choice of galvanized (silver), or powder coat (C) color (green, red, black, or blue) when ordering. 23" O.D. at top.

SMTB52 52 gal. galv. mesh basket 31 Lbs \$264.00 52 gal. pc. mesh basket 31 Lbs SMTB52C \$245.00









# **Litter Receptacles**



#### **TUFFCAN Round 42 Gallon**

- 42 Gallon Beige Granite 25" Diameter Light Granite or
- Dark Granite Virtually Indestructible

TC42LRD \$ 281.00 42 Gal. Dome Top 25 Lbs TC42LRH 42 Gal. 10" Hole Top 25 Lbs \$ 260.00



Shown in Light Granite

> NO Rust, Crack or Fade!



Rigid Molded Resin: Unique & Durable Shown in Dark Granite Light Granite Beige Granite Dark Granite

#### **TUFFCAN Square 32 Gallon**

- 32 Gallon
- 18"x18"x38"
- · Rigid molded resin
- Complete with hole top Unique slatted appearance

TC32LRH 32 Gal. w/Hole Top \$286.00 25 Lbs

32 Gallon

TC32LRD

18"x18"x38"

Rigid molded resin

31 Lbs

Complete with hole top

Unique slatted appearance

\$ 305.00

TUFFCAN Square, w/Dome Lid

32 Gal. w/Dome Lid

# **Litter Receptacles**

#### 32 gal Round Plastisol



32 gal. Round Receptacle of No. 9 expanded metal with thick plastisol coating is very popular.



Plastic Liners **CP32** 11 Lbs \$36.00

132LRVP Yellow

132LRVP

32 Gal. Freestanding 132LRVPIG 32 Gal in ground

**132LRVPSM** 32 Gal surface mount

\$316.00 70 Lbs 70 Lbs \$316.00 70 Lbs \$316.00

#### 132LRVP Lids



17Lbs \$115.00

FLS8-32



FLS16-32 12Lbs \$115.00

## 132LRVP &



**DLMP32-55** 24" ID, 10 Lbs \$99.00

Colors:







Recycle Dome **DLMP32-55P** 24" ID, 10 Lbs **\$99.00 Blue Only** 



Plastic Dome

Plastic Dome



Gray Brown Black

#### 55 gal Round Plastisol

55 gal. Round Receptacle is ideal to hold and conceal 55 gal barrels PVC coated no.9 expanded metal.

> Holds 55 gal. Drums (Not Sold)



155LRVP Black

55 Gal. Freestanding 120 Lbs 155LRVP 155LRVPIG 55 Gal in ground \$383.00 120 Lbs 155LRVPSM 55 Gal surface mount 120 Lbs \$383.00



Galvanized Dome DLG55 23 3/4" ID,



FLS8-55 33Lbs \$122.00




Steel 16" Hole FLS16-55 28Lbs \$122.00

12 Lbs \$166.00 \*Dome lids fit on inside of 155 Receptacle\*

\*Flat lids fit on outside of 155 Receptacle\*

#### WARNING: Cancer and Reproductive Harm www.P65Warnings.com





**Laser Cut** 

S32LRLC 32 G sq laser cut S32LRLCSM 32 G surface mount

150 Lbs \$709.00 150 Lbs \$709.00



Thermoplastic Square Litter Receptacles with Rain Cover Top

PVC coated metal in many colors. Shipped knocked down to reduce freight. Assembly required. Unit comes with arched rain cover top. Liners included. Choose from these two distinct styles - Laser cut, or Expanded Metal.

> Keep Area Clean With Commercial Grade Receptacles!



Expanded Metal

S32LRVPC 32 G sq Expanded 150 Lbs \$635.00 S32LRVPCSM 32 G surface mount 150 Lbs \$635.00







Bronze







#### Classico Smoker's Outpost

Perfect for entrances, designated smoking areas and more! Save on Maintenance with no messy sand or continual clean up. The steel pail liner safely collects cigarette waste and makes cleaning easy and convenient. Patented oxygen-restricting design extinguishes cigarettes quickly - no sand or water needed. 40" height encourages use and makes disposing cigarette waste easy and convenient. Durable all-steel construction is fire-safe, won't melt or burn. The textured powder-coated finish, won't rust or discolor pavement. Airtight screw closure attaches base to lid; base-to-lid security chain included to deter theft. Pre-drilled hole in base for bolt-down hardware. Keyhole cigarette opening discourages unwanted litter. Select Color: Bronze, black or pewter.

40"H x 15"D

15 Lbs

Upscale!
Attractive appearance and steel construction enhances your image by keeping cigarette butts out of sight and hidden from public view.





#### Safe Smoker

Cigarette receptacle is made of high density polyethylene with UV inhibitors and a flame retardant additive. The tubular top design restricts oxygen to extinguish burning butts. It keeps rain out and odors in. Top is easily removed to empty the internal 4 gallon galvanized collection bucket. Sand can be added to give weight, or use the integrated hold down tabs to bolt it down. Aesthetic appeal for indoor or outdoor use.

Select color: Beige, black, blue, brown, gray, and green.

**SSCR** 17 1/2" dia. x 43" high

11 Lbs

\$85.00





#### **Smoker's Butler**

Add neatness and a look of class to you facility, indoors or at the entrance. The industrial poly material has the look of beautiful granite. The 9" diameter 25" high snuffer holds 3,000 butts. When full, simply twist the lid off and empty. No messy buckets.

SBCR 9" dia. x 25" high

21 Lbs

\$113.00





Gray Granite

Tan Granite

Holds Up to 3,000 Cigarette Butts!

#### Estate Flag Pole - External Halyard

External halyard system utilizes the traditional method of raising and lowering the flag which is visible from the outside and is secured in place by wrapping around a cleat fastened to the shaft at 5 feet above grade. Estate flagpoles are ideal for home or small business locations.

- Revolving single sheave truck assembly
- Gold anodized Aluminum Ball Top
- Chrome Snaps Hooks Necessary to Fly one Flag
- Heavy duty (PVC) ground socket and installation instructions

Model	Height Above Ground	Overall Shaft Length	Butt Dia.	Wall Thickness	Ball Dia.	# Of Sections	Wt	Max Recommended Flag Size	Pole W/O Flag	
KPE15	15 ft.	17 ft.	3"	.125"	3"	1	40	3x5 ft.	\$ 527.00	
KPE20	20 ft.	22 ft.	3"	.125"	3"	1	50	4x6 ft.	\$622.00	
KPE25	25 ft.	27.5 ft.	3"	.125"	3"	1	60	5x8 ft.	\$724.00	



#### Continental Flag Pole - External Halvard

External halyard system utilizes the traditional method of raising and lowering the flag which is visible from the outside and is secured in place by wrapping around a cleat fastened to the shaft at 5 feet above grade. Continental flagpoles utilizes seamless 6063-T6 aluminum tubing. Designed to be architecturally pleasing.

- One Halyard
- Revolving single sheave truck assembly
- Gold anodized Aluminum Ball Top
- Chrome Snaps Hooks Necessary to Fly one Flag
- Galvanized Steel Ground Socket and installation instructions

• Gai	vanizeu 3	icei Giou	ma so	cket and ms	ianan	on monuci	10118		
Model	Height	Overall	Butt	Wall	Ball	#Of	Wt.	Max	Pole
	Above	Shaft	Dia.	Thickness	Dia.	Sections		Recommended	W/O
	Ground	Length						Flag Size	Flag
KPC20	20 ft.	23 ft.	4"	.125"	4"	1	90	4x6 ft.	\$899.00
KPC25	25 ft.	27 ft.	4"	.125"	4"	1	120	5x8 ft.	\$999.00
KPC30	30 ft.	33 ft.	5"	.125"	5"	2	140	6x10 ft.	\$1,569.00





#### Sentry Flag Pole - Internal Halvard

Internal halyard systems differ from the normal external system in that the flag is raised inside the shaft of the flagpole. This is a great security system and protects the flag from unwanted tampering. Sentry flagpoles come with internally mounted "cam-action" cleat system inside a heavily reinforced access door frame assembly.

- One Halvard
- Revolving single sheave truck assembly
- Gold anodized Aluminum Ball Top
- Chrome Snaps
- Counterweight
- Retainer Ring Necessary to Fly one Flag
- Aluminum Flash Collar

Model	Height Above Ground	Overall Shaft Length	Butt Dia.	Wall Thickness	Ball Dia.	# Of Sections	Wt.	Max Recommended Flag Size	Pole W/O Flag
KPS20	20 ft.	23 ft.	5"	.125"	5"	1	120	4x6 ft.	\$1,579.00
KPS25	25 ft.	27 ft.	5"	.125"	5"	1	130	5x8 ft.	\$1,699.00
KPS30	30 ft.	33 ft.	5"	.125"	5"	2	150	6x10 ft.	\$ 1,569.00





#### **American Flag**



#### **Reinforced Polyester Flags**

Our flags are made with a heavy grade 2-ply 100% polyester fabric. These flags were developed for people looking for strength and wearing qualities. Ideal for flags flown daily in high wind areas.

Model	Size	Weight	Price
KPFLAG35	3x5 ft.	1	\$49.00
KPFLAG46	4x6 ft.	1	\$64.00
KPFLAG58	5x8 ft.	2	\$99.00
KPFLAG59	5x9.5 ft.	3	\$ 119.00
KPFLAG610	6x10 ft.	4	\$ 139.00





# Kay Park Pong Table, Bag Toss & Ladder Toss



Revenue Generating **Outdoor Concrete** Ping Pong Table

Shown in Chrome Green Top Standard Powder Coated Black Legs

#### **Kay Park Pong Table**

- Outdoor concrete ping pong
- Fiber reinforced concrete
- Weather proof

Customize Net

Virtually maintenance free

Customizable metal net

Heavy-duty steel frame

Powdered coat black frame

\$ 3,994.00

KPPT 9'L x 30"H x 5'W Table 1,100 Lbs

#### **Table Top Color Options:**

**Kay Park Bag Toss** 



Variations in color due to hand staining process.

5'L x 6"H



Please inquire for cost.

All concrete construction with a smooth playing surface. Set up multiples for a great addition to park or outdoor recreation area for family outings or tournaments! Available in gray finish only. Add throwers blocks or bike and skate deterrents to finish the bag toss setting.

Bag Toss (Set 2) Throwers Blocks (Set2) Bike Deterrent \$ 1,048.00 KPBT KPBTTB 1330 Lbs 1040 Lbs KPBTBD KPBTSD 212 Lbs 8 Lbs 7 Lbs Skate Deterrent KPBTB Bags (Set 8)

Throwers Blocks





Skate Deterrent





#### **Perfect For:**

- Parks
- Resorts Camps
- College Campuses

- Playground Campground
- Backyards Apartment Complexes
- Military Bases





#### **Kay Park Concrete Ladder Toss**

- Outdoor concrete Ladder Toss •
- Heavy duty reinforced concrete •
- Weather proof
- Virtually maintenance free
- Graphite Color finish
- Powder coated solid steel rungs
- Powder coating colors Black or Red, White and Blue

	CLTB SLT CSB	Color Rungs Concrete T Black Rungs Concrete T Steel Ladder Toss Ladder Support Base Throwers Base Bolas		280 Lbs 280 Lbs 160 Lbs 425 Lbs 425 Lbs 2 Lbs	\$ 876.00 \$ 856.00 \$ 1,332.00 \$ 262.00 \$ 262.00 \$ 56.00
--	--------------------	--	--	--	---

#### **Kay Park Steel Ladder Toss**

- I beam steel supports
- Powder coated twice extra protection
- Powder coated solid steel rungs
- Black Color finish
- Powder coated solid steel rungs





#### **Concrete Ball Bollards**

Concrete ball bollards are available in different sport balls for schools and sport

CBBB36	Baseball	36" W x 36"H	2.000 Lbs	\$ 967 00
CBFB21	Football	21" W x 42"H	700 Lbs	\$ 775.00
CBKT18	Basketball	36" W x 36"H	2,000 Lbs	\$ 967.00
CBSCR36	Soccerball	36" W x 36"H	2,000 Lbs	\$ 967.00





#### **Concrete Sphere Bollard**

Sphere bollard comes in two sizes with a square base, very aesthetic.

**CBSPH36** 39"W x 39" L x 42"H CBSPH36 52"W x 52" L x 51"H 3,950 Lbs **\$1,034.00** 6,560 Lbs **\$1,925.00** 



Select Texture:

Smooth, Light Sand Blast, Permastone Durabrite

Select Color:

Dove Gray, Terra Cotta, Light Brown Sand Tan

### **Concrete Elliptical Cylinder Bollard**

CBEB36 16"W x 16"L x 36"H 440 Lbs \$ 466.00

Steel reinforced bollard is great for boosting security. Deterrent for vehicle traffic, and marking for pedestrian walking paths. Choose color/ texture.

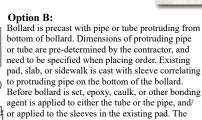


#### **Mounting Options:**

#### Option A:

Bollard is precast with hollow core. Dimensions of this core are predetermined by the contractor, and need to be specified when placing the order. Existing pad, slab or sidewalk is cast with exposed vertical tubing or pipe to fit inside the core of the bollard. Before bollard is set on exposed tube. On the existing pad, epoxy, caulk, or other bonding agent is applied to core and/or vertical pipe for securing purposes. The bollard is then set in place.

bottom of bollard. Dimensions of protruding pipe or tube are pre-determined by the contractor, and need to be specified when placing order. Existing pad, slab, or sidewalk is cast with sleeve correlating to protruding pipe on the bottom of the bollard. Before bollard is set, epoxy, caulk, or other bonding agent is applied to either the tube or the pipe, and/ or applied to the sleeves in the existing pad. The bollard is then set in place.



#### Option C:

Bollard is precast with apre-determined number and pattern of inserts into the bottom of the bollard. Size and pattern of inserts are determined by the contractor and need to be specified when placing the order. The existing pad, slab or sidewalk is cast with sleeves correlating to the inserts in the bottom of the bollard. Threaded rod (included with purchase of bollard) are then screwed into the inserts in the bottom of the bollard. Epoxy, caulk, or bonding agent is applied to the rod and/or into the sleeves in the existing pad. and the bollard is set into place...





# **Concrete Receptacles**



#### CTCR30MD

Has a brown plastic dome lid with self-closing door more lids available. Shown as Sand Tan Durabrite.

\$ 649.00 \$ 69.00

CTCR30MD 24" dia x 43" 420 CTCR30PL 30 Gal. liner 12



#### CTCS22PB & CTCS40PB

Holds a liner up to 22 gal. At 40"h (to top of dome) x 20 1/2" square & has a rigid plastic bonnet top with a self-closing door. Shown in Sand Tan Durabrite. Larger, 40 gallon size model also available.

		Lbs	
CTCS22PB	22 Gal. unit	400	\$ 519.00
CTC20PL	20 Gal. liner	11	\$ 68.00
CTCS40PB	40 Gal. unit	740	\$ 671.00
CTC36PL	36 Gal. liner	13	\$ 81.00



#### CTCR30PH

Has a dark brown rigid plastic hood top open on two sides. Shown in Sand Tan Durabrite.

CTCR30PH 26 1/4" dia x 44" 700 \$684.00 CTCR30PL 30 Gal. liner 12 \$69.00



#### CTCR30AR

Has a concave pitch in top. Shown in Light Brown Permastone.



#### CTCR22FP/30FP

Two pieces fit together with brown fiberglass pitch in top.

		Lbs	
CTCR22FP	21" dia x 33"	300	\$ 520.00
CTCR20PL	20 Gal. liner	11	\$ 69.00
CTCR30FP	31" dia x 33"	870	\$ 703.00
CTCR30PL	30 Gal liner	12	\$ 69.00



#### CTCR30AP

Has a convex spun aluminum pitch in top. Shown here in Sand Tan Permastone.

Lbs 420 \$ 624.00 CTCR30AP 24" dia x 33" 420 \$ 624.00 CTCR30PL 30 Gal. liner 12 \$ 69.00



#### **Popular Square**

Features a brown pitch in top and is available in 2 sizes: 22 gal unit is 36" high x 22" square, 30 gal, unit is 30" high x 26" wide x 29" long. Shown in Sand Tan Permastone. (22 gal top is plastic, 30 gal top is fiberglass.

	Lbs	
CTCS22FP 22 Gal. unit	620	\$ 613.00
CTC20PL 20 Gal. liner	11	\$ 69.00
CTCS30FP 30 Gal. unit	870	\$ 702.00
CTC30PI 30 Gal liner	12	\$ 81.00



#### Select Texture: Smooth, Light Sand Blast,

Permastone or Durabrite

#### Select Color: Dove Gray, Terra Cotta, Light Brown

Light Brown or Sand Tan

#### **Round Concrete Table**

A modern design with four surrounding seats offers great aesthetics and practicality for patios, food service, etc. It's heavily reinforced concrete construction is very durable. Comes with smooth top and seat surfaces, as well as smooth legs. Available in Sand Tan, Dove Gray, Light Brown, and Terra Cotta. Dedication plaques and logos also available, please inquire. Shown in Dove Gray

 
 CTR4S CTR3H
 Round 66" L x 30" H x 68" W ADA
 1040 Lbs 900 Lbs
 \$ 1,068.00 \$ 1,054.00

 UMBRKT
 Umbrella bracket option
 \$ 61.00



#### **Square Concrete Table**

Perfect for dressing up a patio or courtyard. Made of strong steel reinforced concrete. Top and seats have protective sealer to assure years of service. Two and four seat models available. Ask about umbrella attachment option. Choose a combination of color and texture to best suit your decor. Photo shows Sand Tan tops and seats with Sand Tan Permastone legs.

 CTS4S
 4 seat sq 67 1/2" L x 29" H x 67 1/2" W 1,040 Lbs \$ 1,068.00

 CTS2S
 2 seat sq 30" L x 29" H x 66" W 640 Lbs \$ 946.00

 UMBKT
 Umbrella bracket option \$ 24.00



#### CTR Rectangle Table

"The good old standby." These tables have a combination of beautiful exposed aggregate legs and smooth colored tops and seats to enhance surroundings with a look of natural beauty. You choose the texture and color to best match your decor. SMOOTH CONCRETE tops and seats with color all the way through come in 60" and 84" lengths. A handicap model is also available with the top extended at one end. Shown with Light Brown top and seats and Light Brown Durabrite Legs.

 CTRJ60C
 Standard 60" L x 29" H x 62" W
 1,040 Lbs
 \$ 957.00

 CTRJ84C
 Standard 84" L x 29" H x 62" W
 1,128 Lbs
 \$ 1,069.00

 CTRJ84H
 Handicap 84" L x 29" H x 62" W
 1,028 Lbs
 \$ 1,112.00



#### **Concrete Oval Top Tables**

A contemporary look along with a walk through design perfect for almost any setting. Shown with Sand Tan Light Sandblast legs and smooth top and seats. Choose any color for your tables from the selection. Two sizes available. Handicap unit has one end extended to allow for wheelchair.

CTOV72	72" L x 30"H x 60"W oval table	1,400 Lbs	\$ 1,197.00
	84" L x 30"H x 60"W oval table	1,600 Lbs	\$ 1,279.00
	84" L x 30"H x 60"W oval table	1,600 Lbs	\$ 1,364.00



Permanent insert for concrete table tops. Provide the fun!

GBI \$162.00



## **Concrete Benches**



#### **CPB Bench**

CPB Series concrete park benches are the most popular because they are a style suitable for almost any decor- and reasonably priced! The seats and back are: 2" thick smooth concrete. Benches come in 58", 72" and 84" lengths. Shown with Gray seats and sand tan permastone legs. All available textures and colors shown on page 39. Plaques sold separately see page 44.

CPB58C	33" H x 58" L concrete	420 Lbs	\$ 579.00
CPB72C	33" H x 72" L concrete	465 Lbs	\$ 614.00
CPB84C	33" H x 84" L concrete	485 Lbs	\$ 649.00



#### **'X'** Leg Bench

A unique look for a standard park bench. Heavy, reinforced concrete provides years of trouble-free service. Seat and back are 60" long, so it holds three comfortably. Available in smooth only. Shown in Light Brown.

**CPB60X** 34" H x 60" L x 24" W 500 Lbs \$ **610.00** 



#### CCB72CL

Contoured seat and contoured legs are cast in one piece, 72" long. Available with smooth finish seat and legs, or can be a combination of smooth seat and exposed aggregate legs of your choice. Shown in Light Brown.

**CCB72CL** Concrete 18" H x 72" L 500 Lbs \$ **505.00** 



#### CTB58C

Practical bench has three seat lengths, 58" as shown, 72" and 84" long units that can be used along sides of tables or as stand alone benches. Easy bolt-together assembly! A good value! Shown in Sand Tan seat with Durabrite Gray Legs.

 CTB58C
 18 1/2" H x 58" L
 235 Lbs
 \$ 337.00

 CTB72C
 18 1/2" H x 72" L
 210 Lbs
 \$ 406.00

 CTB84C
 18 1/2" H x 84" L
 230 Lbs
 \$ 418.00



#### **Lattice Bench**

Modern art design with long lasting durability of steel reinforced concrete. Shown in Dove gray smooth.

CLB-82 24" x 86" Seat 965 Lbs \$ 875.00

#### **Handicap Accessible Fountain**

A beautiful exposed aggregate finish offers a great natural look for any outdoor setting. This model has plenty of knee clearance for persons in wheelchairs and an easy front push button. Choose optional features to best suit your needs, such as concrete or chrome bowl, side facet, freeze proof valve, or tamper-resistance concrete bubbler guard for your drinking fountain. Comes with drain tile piece and bubbler valve for attaching your plumbing connection. Access panel provides ease of installation and heavy concrete construction offers you peace of mind. Pictured at right is CHFFBS shown in Durabrite finish, with a chrome bowl and optional side faucet.


CHIEFPO	0, 1 1 1 1 1	400 T I	A 1 6 40 00
CHFFBS	Standard, chrome bowl	400 Lbs	\$ 1,640.00
CHFFBC	Standard, concrete bowl	410 Lbs	\$ 1,437.00
CHFFBCT	Tamper guard, concrete bowl	420 Lbs	\$ 1,482.00
CHFFBSF	Freeze proof, chrome bowl	400 Lbs	\$ 3,467.00
CHFFBSTF	Tamper & freeze proof, chrome bowl	410 Lbs	\$ 3,303.00
CDFOSF	Optional Side facet	10 Lbs	\$98.00



#### **Upright Cylinder**

Worry-free near outdoor sports fields, hiking trails, etc. Choose concrete color and texture you prefer. Comes in various model features. Optional concrete child step can be purchased so youngsters can get up to drink from bubbler. Model shown is CDF-PBC with a Permastone aggregate finish. Dove gray color, concrete bowl, and push button on the bubbler. Each fountain 220 lbs. Child step 105 pounds.

CDFPBC	Concrete, push button	220 Lbs	\$ 826.00
CDF1BC	Concrete, 1 side button	220 Lbs	\$ 969.00
CDF1BCF	Concrete, push button & freeze	220 Lbs	\$ 2,373.00
CDFFBS	Chrome, front push button	220 Lbs	\$ 1,190.00
CDFOSF	Optional side faucet	220 Lbs	\$ 98.00
CDFOCS	Ontional concrete child sten	105 Lbs	\$ 182.00



#### Select Color:

Dove Gray, Terra Cotta, Light Brown or Sand Tan

#### Select Texture:

Smooth, Light Sand Blast, Permastone or Durabrite



#### **Ever Popular Round Planters**

An elegant look in a variety of sizes. All models have drain holes. Specify color and texture choice.

CPR2417	24" dia. x 17" H	300 Lbs	\$ 340.00
CPR2424	24" dia. x 24" H	350 Lbs	\$ 379.00
CPR2433	24" dia. x 33" H	420 Lbs	\$ 417.00
CPR3017	30" dia. x 17" H	500 Lbs	\$ 450.00
CPR3030	30" dia. x 30" H	800 Lbs	\$ 543.00
CPR3624	36" dia. x 24" H	800 Lbs	\$ 595.00
CPR3630	36" dia. x 30" H	900 Lbs	\$ 671.00
CPR4817	48" dia. x 17" H	900 Lbs	\$ 711.00
CPR4824	48" dia. x 24" H	1,200 Lbs	\$ 785.00
CPR6036	60" dia. x 36" H	2.100 Lbs	\$ 1.129.00



#### **Aspen Rectangle/Square Planters**

An elegant look in a variety of sizes. All models have drain holes. Specify color and texture choice.

<b>CPAS2418</b>	24" H x 24" L x 18" W	450 Lbs	\$ 410.00
CPAS2436	24" H x 36" L x 18" W	530 Lbs	\$ 444.00
CPAS2448	24" H x 48" L x 30" W	1,200 Lbs	\$ 879.00
CPAS3648	36" H x 48" L x 36" W	1,700 Lbs	\$ 1,116.00
CPAS4848	48" H x 48" L x 36" W	2,500 Lbs	\$ 1,177.00
CPAS3660	36" H x 60" L x 36" W	2,700 Lbs	\$ 1,186.00
CPAS3672	36" H x 72" L x 36" W	3,100 Lbs	\$ 1,323.00
CPAS1660	16" H x 60" L x 18" W	650 Lbs	\$ 708.00
CPAS2472	24" H x 72" L x 18" W	935 Lbs	\$ 752.00



2020

## **Fountains**

Our commercial steel drinking fountains come in many configurations. Choose from pedestal type or wall mounted drinking fountains, or ADA drinking fountains for public buildings, or shower towers and foot washing stations for public beaches. We also offer pet drinking fountains, which are popular for dog parks and walking trails. Heavy Steel Drinking Fountains shown can withstand rough conditions, and have a powder coat finish. Specify color when ordering.





#### **Wall Mounted Fountain**

It has a chrome-plated brass bubbler locked to a stainless steel receptor, a push button valve and a clear coat protective finish over the powder coat.

KP53SWF Standard KP53SWFFP Freeze proof 70 Lbs **\$ 1,585.00** 90 Lbs **\$ 2,198.00** 



#### **Triple Height**

Perfect for high traffic areas.

KP59THF Standard KP59THFFP Freeze proof 190 Lbs **\$ 3,699.00** 250 Lbs **\$ 5,272.00** 



## **Bottle Filler with ADA Drinking Fountain**

Water bottle filler is great for any location.

KP77BFDF Standard 180 Lbs \$ 3,927.00



#### Pet Fountain

Slow draining pet fountain, great for dog parks.

KP90PF KP90PFFP

Standard 85 Lbs **\$ 1,683.00** Freeze proof 115 Lbs **\$ 2,558.00** 

## **Outdoor Shower + Footwash**

Excellent for beach sides.

KP62BFS Standard

210 Lbs \$ 1.872.00

Brushed aluminum gravity type filler spout

- Vandal resistant interlock chrome plated brass drain
- Replaceable in line water filter
- Push button valve





KP57SDF Standard Freeze proof 155 Lbs **\$ 2,775.00** 185 Lbs **\$ 4,156.00** 



**Cylindrical** Popular choice for years.

Standard KP25SPF 120 Lbs \$ 2,054.00 150 Lbs \$ 2,919.00 KP25SPFFP Freeze proof



**Economical** Offers low cost durability.

KP44SEF Standard 45 Lbs \$ 1,047.00

#### **Standard Features:**

- Steel Guard over a chrome-plated brass bubbler
- Chrome-plated push-button brass valve
- -Adjustable flow regulation
- Stainless Steel Bowl



Cylinder + Pet Perfect near walking trails.

KP53SWPF Standard KP53SWPFFP Freeze proof 140 Lbs **\$ 2,804.00** 170 Lbs **\$ 4,162.00** 



**ADA Fountain** 

Domed cylinder type.

KP545H KP545HFP

Standard Freeze proof

145 Lbs **\$ 2,338.00** 175 Lbs **\$ 3,398.00** 



Wheelchair Accessible

A contemporary design.

KP47SHF Standard KP47SHFFP Freeze proof

80 Lbs **\$ 2,263.00** 100 Lbs **\$ 3,171.00** 

Side hose bibs, pet bowls, and other features optional!

Please Inquire! 1-800-553-2476

# **Courtyard Furnishings**



#### **Courtyard Bench**

High quality recycled plastic with an upscale steel design for making your area people friendly! Made with four or eight 2"x4" Resinwood slats and a silver powder-coated frame. Standard stainless steel hardware.

Mounting hardware included.

JPCTB4

4' 2 Back Supports 6' 3 Back Supports

160 Lbs **\$ 1,120.00** 195 Lbs **\$ 1,344.00** 



High Quality Recycled Plastic





#### **Courtyard Backless Bench**

Made with four or eight 2"x4" Resinwood slats and a silver powder-coated frame. Standard stainless steel hardware. Mounting hardware included.

JPCTBL6 6'3 Back Supports

100 Lbs \$840.00

#### **Courtyard Receptacle**

Heavy duty steel, silver powder coated frame with twenty 1" x 4" Resinwood slats. Stainless steel hardware is standard. Surface mounting kit included.

JPCTLR32 32 Gal. Receptacle 140 Lbs \$ 1,232.00



- Parks
- Gardens
- Ski towns
- Resorts
- · High Traffic Area



Upscale Steel Design

#### **Courtyard Table**

2" x 4" and 2" x 6" Resinwood slats and elegant silver powder-coated frame. Standard stainless steel hardware. Pair with the courtyard chair and make your area people friendly!

JPCTT42 42" Casual Table 155 Lbs \$ 1,008.00

#### **Courtyard Chair**

2" x 4" and 1" x 4" Resinwood slats and elegant silver powder-coated frame. Comes with mounting stainless steel hardware.

JPCTC24 24" Seat height 105 Lbs \$896.00





Shown: JPCTC24 Redwood

Shown: JPCTT42 Redwood

Chair and Table Sold Separately.

## **Plaques**



GIVEN IN LOVING MEMORY OF **MARTIN BOUMA** BY HIS FAMILY

Cast Aluminum

Cast Aluminum -Forever 4"H x 6" L 2 Lbs \$136.00

#### **Cast Bronze**

Cast Bronze

**BRZPLQ** Cast Bronze -Forever 4"H x 6" L 2 Lbs \$225.00

# In Memory of Jim Urfer 2013

#### **Black Plastic w/Gold Lettering**

Black Plastic w/Gold Lettering

PLAQUE40-B Black w/ Gold Lettering 2-3" H x 4-6"L 1 Lbs \$40.00

## **Gold Plastic w/Black Lettering**

Gold Plastic w/Black Lettering

PLAQUE40-G Gold w/Black Lettering 2-3" H x 4-6" L 1 Lbs \$40.00



## **Engraving Only on Recycled Plastic**

**Engraving Options:** 

PLASTICENGRAVE8 Engraving 8' Plank 48 Characters \$72.00 PLASTICENGRAVE6 Engraving 6' Plank 38 Characters \$72.00 PLASTICENGRAVE4 Engraving 4' Plank 28 Characters \$72.00 Add "ageless" elegance to any area with these cast aluminum benches. Cast aluminum frame has electrostatic powder finish. The aluminum frames will never rust and can never leave rusty marks on your floor. Pre-finished White Oak slats, 2 1/2" x 3/4", with rounded edges add beauty to these well-chosen benches. Also available in maintenance-free recycled plastic Hi-wood slats. Perfect for interior or exterior use. Feet can be drilled for stationary mounting. Add 'SM' to the model number and add \$20.00 to the price. Benches are available in 48", 60", or 80" lengths. For extra strength, 60" and 80" benches have a third leg in the center with the armrest removed.

#### Victorian Bench

VBS48	48" Standard oak bench 2 legs	47 Lbs	\$ 416.00
VBS48RP	48" Bench w/recycled slats	70 Lbs	\$ 628.00
VBP60	60" Plantation oak bench	73 Lbs	\$ 523.00
VBP60RP	60" Bench w/recycled slats	109 Lbs	\$ 697.00
VBLF80	80" Longfellow oak bench 3 legs	88 Lbs	\$ 562.00
VBLF80RP	80" Bench w/recycled slats	132 Lbs	\$ 898.00



#### **Renaissance Bench**

RBS48	48" Standard oak bench 2 legs	60 Lbs	\$ 469.00
RBS48RP	48" Bench w/recycled slats	90 Lbs	\$ 709.00
RBP60	60" Plantation oak bench	80 Lbs	\$ 583.00
RBP60RP	60" Bench w/recycled slats	120 Lbs	\$ 784.00
RBLF80	80" Longfellow oak bench 3 legs	100 Lbs	\$ 629.00
RBLF80RP	80" Bench w/recycled slats	150 Lbs	\$ 1,023.00







#### **Woodland Bench**

WBS48	48" Standard oak bench 2 legs	75 Lbs	\$ 459.00
WBS48RP	48" Bench w/recycled slats	112 Lbs	\$ 692.00
WBP60	60" Plantation oak bench	90 Lbs	\$ 575.00
WBP60RP	60" Bench w/recycled slats	135 Lbs	\$ 758.00
WBLF80	80" Longfellow oak bench 3 legs	100 Lbs	\$ 621.00
WBLF80R	P 80" Bench w/recycled slats	149 Lbs	\$ 989.00







#### **Backless Renaissance**

RBBS48	48" Standard oak bench 2 legs	45 Lbs	\$ 347.00
RBBS48RP	48" Bench w/recycled slats	56 Lbs	\$ 523.00
RBBP60	60" Plantation oak bench	60 Lbs	\$ 438.00
RBBP60RP	60" Bench w/recycled slats	75 Lbs	\$ 562.00
RBBLF80	80" Longfellow oak bench 3 legs	70 Lbs	\$ 465.00
RBBLF80RP	80" Bench w/recycled slats	88 Lbs	\$ 688.00



## **Windsor Select Site Amenites**



#### Windsor Select

Is a line of fine quality site amenities for indoor or outdoor use. The recycled plastic slats are 2" x 3" to create a finer, more elegant look. Slates are attached from the back side using stainless steel fasteners. Recycled plastic is UV protected and will maintain its good appearance for many years with little or no maintenance. Colors are Gray, Cedar, Brown, or Redwood. Please specify when ordering. Recycled plastic is steel reinforced where needed to avoid sagging. All frames are powder coated black.

Recycled

#### **Windsor Lumbar Comfort Bench**

WS4LCBRP	4' Lumbar bench	189 Lbs	\$ 582.00
WS6LCBRP	6' Lumbar bench	213 Lbs	\$ 767.00
WS4LCBRPIG	4' In Ground Lumbar	199 Lbs	\$ 612.00
WS6LCBRPIG	6' In Ground Lumbar	223 Lbs	\$ 796.00
ARCB	Armrest (set of two)	18 Lbs	\$ 42.00



#### **Windsor Flat Bench**

Both the lumbar comfort and flat benches utilize 2"x3" slats which come in recycled plastic colors of cedar, brown, gray or redwood. The gentle curve of the lumbar comfort feels so good you will almost hear the sighs of relaxation. Plan for comfort along with a pleasing look. Steel frames are powder coated black. Please specify color of recycled plastic when ordering.

WS4FCBRP	4' Flat bench	108 Lbs	\$ 305.00
WS6FCBRP	6' Flat bench	174 Lbs	\$ 414.00
WS4FCBRPIG	4' In Ground Flat bench	118 Lbs	\$ 334.00
WS6FCBRPIG	6' In Ground Flat bench	184 Lbs	\$ 442.00



## Great For:

- \* Malls
- \* Pavilions
- \* Food Courts
- \* Courtyards
- \* City Parks
- \* Street Projects
- \* River Walks
- \* Zoos
- \* Office
- \* And Much More!

#### Windsor Select Planters

These Windsor Select Planters are 26" diameter and 30", 24", and 18" high. They are also made in round or square shapes. Slats are 2"x3" recycled plastic. Planters are free-standing on a 2" high circular base and have a plate for bolting down to the concrete or can be mounted on an in-ground post. Includes fiberglass liner with drain holes.

#### **Round Windsor Select Planters**

WSRP2630RP	Recycled plastic	128 Lbs	\$ 528.00
WSRP2624RP	Recycled plastic	110 Lbs	\$ 464.00
WSRP2618RP	Recycled plastic	92 Lbs	\$ 399.00
3032LRIG	In-ground post	15 Lbs	\$ 36.00

#### **Square Windsor Select Planters**

WSSP2630RP WSSP2624RP WSSP2618RP 3032LRIG         Recycled plastic Recycled plastic         185           In-ground post         135           15         15	bs \$ 542.00
--	--------------



#### Windsor Select Square Table

Windsor Select square table with a 48" top and 36" long seats. Frames are powder coated black. Legs are 1 5/8" O.D. schedule 40 pipe. Ground space 6'8" x 6'8".

**WS4JCRP** 4' Square Table 312 Lbs \$ 1,343.00



#### Windsor Select Picnic Table

Windsor Select picnic table top and seats are 6' long. Frames are powder coated black. Legs are 1 5/8" O.D. schedule 40 pipe. Ground space 5' x 6'

WS6JCRP 6' Table 242 Lbs \$ 1,207.00

## Magnificent Modern Design



#### **Windsor Single Post Table**

Windsor Select Single Post Table frames are powder coated black, center post is 6" x 6" x 1/4" sq tube, seats support arms are 3 1/2" O.D. pipe. Ground space 6' x 5' (rectangle). 'SM' = Surface Mount. 'IG' = In-Ground.

WS6SPTCRP-SM Single Post WS6SPTCRP-IG Single Post 374 Lbs \$ 1,540.00 374 Lbs \$ 1,506.00



Redwood Gray Brown



#### 32 Gallon Litter Receptacle

The Windsor Select 32 Gallon Litter Receptacle slats are 2"x3"x30 recycled plastic that are available in gray, cedar, brown, or redwood colors. This receptacle is free-standing on a 2" high circular base, but also has a plate for mounting on a post. Other lids purchased separately.

WS3032LRRP Litter receptacle **3032LRIG** 

In-ground post

128 Lbs 15 Lbs \$ 578.00 \$ 36.00

**Plastic Dome** Colors: Blue Red Yellow Brown

Black

Plastic Dome **DLMP32-55** 24" ID, 10 Lbs \$99.00



\$166.00



\$115.00



Steel 16" Hole Galvanized Lid Galvanized Can Plastic Liner CG32LID 11 Lbs 3 Lbs \$115.00 \$11.00



**CG32** 13 Lbs \$69.00

**CP32** 11 Lbs \$36.00





#### **In Ground Contour Bench**

Designed for indoor or outdoor use. The contoured supports are 3/8" x 4" rolled steel that is formed to shape a smooth comfortable seat and backrest. The steel leg consists of 2 1/2" square support tube welded to an arched 3/8" x 4" formed steel base. The entire frame is coated black for long life and good appearance. This frame is specifically designed so it can be fitted with 2" x 4", 3"x 4", or 4" x 4" slats of your choice, pressure treated No. 1 Southern Yellow Pine, or Recycled Plastic slats. In Ground mount.

CB2IG 6CB2SYPIG 8CB2SYPIG 4CB3RPIG 6CB3RPIG 8CB3RPIG 4CB4RPIG 6CB4RPIG	Frame only, In ground mount 6' Frame w/SYP 2x4s 8' Frame w/SYP 2x4s 4' Frame w/rec plastic 3x4s 6' Frame w/rec plastic 3x4s 8' Frame w/rec plastic 3x4s 4' Frame w/rec plastic 4x4s 6' Frame w/rec plastic 4x4s 6' Frame w/rec plastic 4x4s	80 Lbs 170 Lbs 196 Lbs 178 Lbs 234 Lbs 348 Lbs 288 Lbs 354 Lbs	\$ 200.00 \$ 352.00 \$ 397.00 \$ 579.00 \$ 715.00 \$ 919.00 \$ 752.00 \$ 996.00
8CB4RPIG	8' Frame w/rec plastic 4x4s	440 Lbs	\$ 1,238.00
ARCB24	Set of two armrests 2x4, 3x4, 4x4	18 Lbs	\$ 42.00



6FB3RP 4x4's Shown

#### Flat Bench

The Flat Bench has a black powder coated frame and three seat material options Your choice of Southern Yellow Pine 2x4, or Recycled Plastic in 3x4 or 4x4s. The legs are 2 1/2" square steel tube with 3/8" x 4" mounting plates 4', 6' or 8' long.

FB2	Frame only, surface mount	40 Lbs	\$ 141.00
6FB2SYP	6' Frame w/SYP 2x4s	84 Lbs	\$ 171.00
8FB2SYP	8' Frame w/SYP 2x4s	98 Lbs	\$ 178.00
4FB3RP	4' Frame w/rec plastic 3x4s	105 Lbs	\$ 272.00
6FB3RP	6' Frame w/rec plastic 3x4s	135 Lbs	\$ 369.00
8FB3RP	8' Frame w/rec plastic 3x4s	177 Lbs	\$ 499.00
4FB4RP	4' Frame w/rec plastic 4x4s	113 Lbs	\$ 343.00
6FB4RP	6' Frame w/rec plastic 4x4s	155 Lbs	\$ 478.00
8FB4RP	8' Frame w/rec plastic 4x4s	218 Lbs	\$ 651.00

#### **Recycled Plastic Colors:**





#### Surface Mount Contour Bench

Designed for indoor or outdoor use. The contoured supports are 3/8" x 4" rolled steel that is formed to shape a smooth comfortable seat and backrest. The steel leg consists of 2 1/2" square support tube welded to an arched 3/8" x 4" formed steel base. The entire frame is coated black for long life and good appearance. This frame is specifically designed so it can be fitted with 2" x 4", 3"x 4", or 4" x 4" slats of your choice, pressure treated No. 1 Southern Yellow Pine, or Recycled Plastic. Comes standard with Surface Mount Legs.

CB2	Frame only, surface mount	70 Lbs	\$ 1/1.00
6CB2SYP	6' Frame w/SYP 2x4s	160 Lbs	\$ 320.00
8CB2SYP	8' Frame w/SYP 2x4s	186 Lbs	\$ 364.00
4CB3RP	4' Frame w/rec plastic 3x4s	168 Lbs	\$ 497.00
6CB3RP	6' Frame w/rec plastic 3x4s	224 Lbs	\$ 689.00
8CB3RP	8' Frame w/rec plastic 3x4s 3 Legs	330 Lbs	\$893.00
4CB4RP	4' Frame w/rec plastic 4x4s	278 Lbs	\$ 721.00
6CB4RP	6' Frame w/rec plastic 4x4s	344 Lbs	\$ 963.00
8CB4RP	8' Frame w/rec plastic 4x4s 3 Legs	430 Lbs \$	5 1,194.00
ARCB24	Set of two armrests 2x4, 3x4, 4x4	18 Lbs	\$ 42.00



## Landmark Series Amenities-Recycled Plastic Products



<u>Landmark Series Amenities</u>
Good for the environment! Not only do they save trees, but they also reduce landfill use! Our recycled plastic is colored with a unique UV process that adds an attractive wood grain appearance. It never needs to be sealed, painted, stained and will not rot. It is maintenance-free! It is also vandal-resistant. Pens and markers can be washed off and paint will not bond to the surface - it can be removed with sandpaper or a paint scraper. Scratches to the surface can easily be ironed or sanded away. These products are designed to give years and years of trouble free service, while keeping their nice appearance. Choose color when ordering.

A. 4	Landmark Backless Bench	70 Lbs	JPABL4	\$ 495.00
A. 5	Landmark Backless Bench	80 Lbs	JPABL5	\$ 553.00
A. 6	Landmark Backless Bench	90 Lbs	JPABL6	\$ 571.00
B. 6	Complete Set	310 Lbs	JPAPT6	\$ 1,749.00
C. 4	Landmark Bench 2 Legs	120 Lbs	JPAB4	\$717.00
C. 5	Landmark Bench 3 Legs	135 Lbs	JPAB5	\$816.00
C. 6	Landmark Bench 3 Legs	155 Lbs	JPAB6	\$849.00
D. 32	2 Gal. Hinged Receptacle	140 Lbs	JPSLR32	\$552.00
D. 32	2 Gal. Liner	6 Lbs	JP32LINER	\$56.00
E. 32	2 Gal Round Receptacle	60 Lbs	JPRLR32	\$519.00
E. 32	2 Gal Liner	6 Lbs	JP32LINER	\$56.00
E. 55	Gal Round Receptacle	75 Lbs	JPRLR55	\$668.00
E. 55	Gal Liner	11 Lbs	JP55LINER	\$107.00 ]
F. 32	Gal Square Receptacle	75 Lbs	JPSPLR32	\$742.00
F. 32	Gal Liner	6 Lbs	JP32LINER	\$56.00







D. More Products Online!

WWW.KAYPARK.COM

# **Recycled Plastic Benches**



2" x 6" Slats

#### 2 Slat Bench

JPCB4	4' Bench - 2 legs	105 Lbs	\$ 346.00
JPCB6	6' Bench - 3 legs	160 Lbs	\$ 519.00
JPCB8	8' Bench - 4 legs	210 Lbs	\$ 643.00
JPSMBOLT JPIGKIT	Surface Mount 4 J Bolts		\$ 24.00

100% Maintenance Free Recycled Plastic!



#### 3 Slat Backless Bench

JPSB42	4' Bench - 2 legs	75 Lbs	\$ 222.00
JPSB63	6' Bench - 3 legs	85 Lbs	\$ 288.00
JPSB83	8' Bench - 4 legs	125 Lbs	\$ 369.00

JPSMBOLT Surface Mount JPIGKIT 4 J Bolts



100% Recycled Plastic \$ 24.00

Benches have black frame - choose slat color.



Furniture Colors:

Green
Blue
Red
White
Cedar

#### **Seaside Adirondack Style Furniture**

Seaside Adirondack style furniture made of thick recycled plastic for long life and great appearance.

 JPSAC
 Chair
 \$ 379.00

 JPOT
 Ottoman
 \$ 148.00

 JPST
 Side Table
 \$ 148.00

1" x 4" Slats



#### 3 Slat Bench

JPCB42 4' Bench - 2 legs	130 Lbs	\$ 363.00
JPCB63 6' Bench - 3 legs	185 Lbs	\$ 544.00
JPCB83 8' Bench - 4 legs	205 Lbs	\$ 643.00
JPSMBOLT Surface Mount JPIGKIT 4 J Bolts		\$ 24.00

Recycled Plastic Colors:



Cedar Brown Gray Green

## **Recycled Plastic Tables**

#### **Recycled Plastic Table**

JPPT63 6' Table - 3 legs JPPT83ADA 8' Table - 3 legs JPPT83 8' Table - 3 legs \$ 783.00 \$ 891.00 \$ 981.00 480 Lbs

JPSMKIT JPIGKIT L - Bracket \$ 24.00





#### **Hexagon Table**

Hexagon table Hex - table ADA \$ 849.00 \$ 825.00 JPHT 250 Lbs JPHTADA 210 Lbs

JPSMKIT JPIGKIT L - Bracket 4 J Bolts \$ 24.00





#### **6 Foot Table**

JPAF6 6' Table JPAF6ADA 6' Table - ADA 240 Lbs 280 Lbs \$ 839.00 \$ 995.00 JPSMKIT JPIGKIT \$ 24.00 L - Bracket 4 J Bolts

#### **Recycled Plastic Colors:**



Cedar Brown Gray Green



#### Tables have black frame - choose plank color.

#### **100% Recycled Plastic Child Table**

Made from 100% post consumer recycled plastic. Maintenance free. Black frame. Specify plank color.

4' Child size table JPAFCS4 100 Lbs \$ 478.00

JPSMKIT JPIGKIT \$ 24.00 L - Bracket 4 J Bolts





## **Recycled Plastic Products**



#### **Zig-Zag Message Center**

Recycled Plastic message center with six sides with three hinges and shatter resistant doors.

IPMC77 6 Sides 4 Post Hinged 565 Lbs \$ 3511

**JPMCZZ** 6 Sides, 4 Post Hinged 565 Lbs \$ 3,519.00







Cedar Gree

Resin-wood Framework With Shatter Resistance Clear Plastic Sheet



#### **Recycled Plastic Message Center**

Our premium quality message centers are made from 100% recycled plastic. Our recycled plastic is maintenance free! It will never rot, rust, chip, splinter or peel. It is graffiti resistant and has UV inhibitors to prevent color fading. Our message centers are made with crystal clear, high-impact acrylic viewing glass that will not yellow. The glass is 100 times stronger than regular glass. We use zinc coated locks to secure the sliding doors. A high quality cork board display surface is included. Great for indoor or outdoor use! Message centers are offered in three sizes: Small = 20" x 3.5" x 26", Medium = 36" x 3.5" x 26", Large = 51" x 3.5" x 36". Medium and large sizes are offered as two different models: single sided or double sided. Each unit can be purchased as wall mount or with reinforced mounting posts. Now with thicker cork board. Available in green or cedar.

Sliding Doors	
JPMCS1W	S
JPMCS1P	5
JPMCM1W	N
JPMCM1P	N
JPMCM2P	N
JPMCL1W	I
JPMCL1P	I
JPMCL2P	I
Hinged Doors	
JPHMCS1W	5
JPHMCS1P	
JPHMCM1W	
JPHMCM2P	N

rs			
	Sm msg ctr, 1 side, wall mnt.	40 Lbs	\$ 247.00
	Sm msg ctr, 1 side w/post	70 Lbs	\$ 363.00
7	Med msg ctr, 1 side, wall mnt.	60 Lbs	\$ 371.00
	Med msg ctr, 1 side w/posts	120 Lbs	\$ 610.00
	Med msg ctr, 2 sides w/posts	150 Lbs	\$ 915.00
	Lg msg ctr, 1 side, wall mnt.	90 Lbs	\$ 668.00
	Lg msg ctr, 1 side w/posts	155 Lbs	\$ 915.00
	Lg msg ctr, 2 sides w/posts	190 Lbs	\$ 1,014.00
rs			
V	Sm msg ctr, 1 side wall mnt.	40 Lbs	\$ 363.00
	Sm msg ctr, 1 side w/posts	70 Lbs	\$ 478.00
W	Med msg ctr, 1 side wall mnt	60 Lbs	\$ 481.00
P	Med msg ctr, 2 side w/posts	150 Lbs	\$ 717.00

Top Quality Marine Grade Cork and Specially Coated Locking Mechanisms



#### Car Stops

Recycled Plastic car stops won't be harmed by snow, sand, salt, or bad drivers. Let gravity hold them in place or pin them with spikes or rebar. Available in grey, blue or yellow.

PRCS6 4" X 6" X 72"

42 Lbs

\$ 59.00



# **Recycled Plastic Eco-Series**

#### **Solid Top Hex Table**

Has a 41" diameter top on standard or ADA version.

 PRSHT
 Std hex table
 354 Lbs
 \$899.00

 PRADAHT
 ADA hex table
 316 Lbs
 \$899.00

#### Furniture has black frames: Choose Slat Color





#### **Rock Island Bench**

Has 2" x 6" planks on back and 2"x4" on seat.

PR4RIB	4' Bench	118 Lbs	\$ 346.00
PR6RIB	6' Bench	178 Lbs	\$ 429.00
PR8RIB	8' Bench	237 Lbs	\$ 595.00
PR1ARM	Arm Rest	11 Lbs	\$ 92.00
PRSMKIT			\$ 48.00

#### Go Green!!!



#### **Hi-Back Bench**

This multi-slat bench has a comfortable contour.

 PR4HBB
 4' Bench
 140 Lbs
 \$ 384.00

 PR5HBB
 5' Bench
 159 Lbs
 \$ 433.00

 PR6HBB
 6' Bench
 172 Lbs
 \$ 452.00

 PRSMKIT
 \$ 48.00



Available with in-ground mount legs





#### **Curved Mesa Bench**

Comes in 5ft. lengths and can be placed end-to-end to form an "S" or semi-circle. Great around trees or fire pits! 8 of these benches make a circle.

PR5CMB 5' Curved mesa bench 67 Lbs \$ 341.00



8 Benches makes a 10' Diameter inside 12' Diameter outside

## **Plastisol Coated Benches**





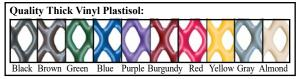
#### **Laser Cut**

Laser cut bench has 2 3/8" O.D. pipe with black powder coating legs with 12 gauge HR steel seat coated in PVC for a beautiful quality finish.

 LCB48VP
 48" Bench
 130 Lbs
 \$ 688.00

 LCB72VP
 72" Bench
 170 Lbs
 \$ 817.00

Thicker, Softer Protection For Long-Lasting Quality!



**N**WA

WARNING: Cancer and Reproductive Harm www.P65Warnings.com



#### Classic Supreme Flat Bench

The 15" wide flat seat of this classic bench with its rolled edges offers more relaxed comfort. This all PVC bench is an excellent choice for locker rooms and dugouts.

CSF6VPP	6' Portable	75 Lbs	\$ 321.00
CSF8VPP	8' Portable	91 Lbs	\$ 340.00
CSF6VPSM	6' Surface mount	73 Lbs	\$ 270.00
CSF8VPSM	8' Surface mount	89 Lbs	\$ 289.00
CSF6VPIG	6' In-ground	75 Lbs	\$ 276.00
CSF8VPIG	8' In-ground	91 Lbs	\$ 293.00



#### Classic Supreme Flat Bench

Classic rounded edges of this portable plastisol coated bench contributes to its nice appearance and comfort. (10" wide seat and back.) (In-ground, portable, and surface mounting available.)

CWB6VPP	6' Portable with back	110 Lbs	\$ 502.00
CWB8VPP	8' Portable with back	130 Lbs	\$ 558.00
CWB6VPSM	6' Surface mt w/ back	106 Lbs	\$ 461.00
CWB8VPSM	8' Surface mt w/ back	126 Lbs	\$ 528.00
CWB6VPIG	6' In-ground w/ back	110 Lbs	\$ 461.00
CWB8VPIG	8' In-ground w/ back	130 Lbs	\$ 528.00
CWB8VPIG	8' In-ground w/ back	130 Lbs	\$ 528.00

Coated Frame Standard

## **Economical Expanded Thermoplastic**

#### **Expanded Thermoplastic Picnic Table**

Picnic table frame is 2 3/8" O.D. in a convenient, walk-through design, and comes with a standard black powder coat finish. The top and seats are fabricated of 9 ga. flattened expanded metal in various lengths. Tops and seats have thermoplastic coating – see color selection below.

MC4EXP \$ 677.00 4' Portable table 160 Lbs MC6EXP 6' Portable table 210 Lbs \$ 708.00 MC8EXP 8' Portable table 280 Lbs \$ 763.00



Purchase More Tables With Less Cost

#### 46" Round Expanded Thermoplastic Table

Round table frame has black powder coated 2" O.D. steel tubular legs. Top is 46" dia. curved seats surround top. Top and seats are 9 ga. flattened expanded metal with your color choice of thermoplastic coating. Choose from colors below.

MC46RO 46" Round Table MC46RO3S 46" Round Table 3 Seats 255 Lbs 220 Lbs \$ 806.00 \$ 763.00

> Popular Circular Seating!



#### 46" Octagon Spider Leg Expanded Thermoplastic Table

Octagon table frame has black powder coated 2" O.D. steel tubular spider legs. Top is 46" dia. curved seats surround top. Top and seats are 9 ga. flattened expanded metal with your color choice of thermoplastic coating. Choose from colors below.

MC46OSL 46" Table MC46OSL3S 46" Round Table 3 Seats \$ 899.00 302 Lbs 275 Lbs \$ 969.00



## 46" Square Expanded Thermoplastic Table

Square table has 46" top and 36" seats of 9 ga. flattened expanded metal that is thermoplastic coated in a variety of colors. Legs are 2" O.D. tubular steel with a standard black powder coated finish. Select top and seat color when ordering.

MC46SQ 46" Sq. Square Table MC46SQ3S 46" Sq. Table 3 Seats 265 Lbs \$ 779.00 230 Lbs \$ 763.00



#### **Expanded Thermoplastic Colors:**









Blue

















Black

Brown

Green

Lt.Blue

Red

Burgundy

Orange

Yellow

White

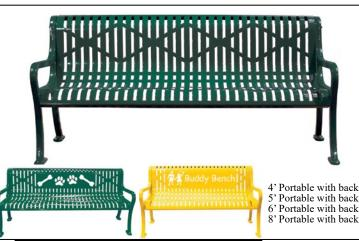
## Thermoplastic Steel Benches



4' In ground with back

6' In ground with back

8' In ground with back



#### **Diamond Bench**

164 Lbs

184 Lbs

Cast iron legs with thermoplastic coating for long lasting color and durability. Have the option of the dog park or buddy bench. Laser cut into the backrest dog paws and bones which creates the perfect place to sit for pet owners during those dog park excursions or "Buddy Bench" to promote kindness, inclusion, and friendship with this roll formed bench. Diamond Rench Dog Park Rench Ruddy Ronch

\$ 425.00

\$ 446.00

\$ 488.00

Backless Bench Available

SIPSPB4TPIG

SIPSPB6TPIG

SIPSPB8TPIG

\$ 695.00

\$ 726.00

\$ 748.00

**PSPB4TPIG** 

**PSPB6TPIG** 

**PSPB8TPIG** 

	Diame	ona benan	Dog Pa	IIK Delicii	Duddy D	enai
245 Lbs	PSDB4	\$ 806.00	PSDP4	\$ 862.00	PSBB4	\$ 862.00
255 Lbs	PSDB5	\$ 914.00	PSDP5	\$ 987.00	PSBB5	\$ 987.00
265 Lbs	PSDB6	\$ 1,099.00	PSDP6	\$ 1,215.00	PSBB6	\$ 1,215.00
300 Lbs	PSDB8	\$ 1,267.00	PSDP8	\$ 1,348.00	PSBB8	\$ 1,348.00

# U Leg Bench with Back

With 3" tubular steel legs and one piece 11 ga perforated steel seat and back. This comfortable bench has a durable thermoplastic coating and pre-drilled holes in the base plate for permanent mounting.

PSURB6TP 6' U-Leg bench with back 8' U-leg bench with back \$ 986.00 260 Lbs 282 Lbs \$ 1,078.00

#### U Leg Backless Bench

Ideal for malls, streetscapes, parks, and schools. Extra wide seat is made of 11 ga perforated steel with 3" tubular legs that are drilled for surface mounting. The entire unit is thermoplastic coated.

**PSURBB4TP** 4' U-leg bench backless 118 Lbs \$ 703.00 **PSURBB6TP** 6' U-leg bench backless 138 Lbs \$829.00

Available

Backless Bench

## **Perforated Steel Site Furnishings**

#### **Perforated Picnic Table**

Weather resistant thermoplastic coating on 11 ga tops and seats. With a 2 3/8" O.D. steel tube frame comes with a black powder coat finish. The combination makes this an attractive and durable table for any outdoor setting.

 MC6PSTP
 6' Portable table
 225 Lbs
 \$ 815.00

 MC8PSTP
 8' Portable table
 271 Lbs
 \$ 862.00

 MC8TPADA
 8' Portable table ADA
 238 Lbs
 \$ 839.00

 MC10PSTP
 10' Portable table
 388 Lbs
 \$ 1,354.00



#### **46" Round Perforated Table**

Thermoplastic tops and seats that are made of 11 ga perforated steel that comfortably seat eight around a 46" top. The 1 5/8" O.D. tube legs are powder coated black. The 3 seat model is used for ADA wheelchair accessibility.

 MC46PSRTP
 46" Portable table
 257 Lbs
 \$899.00

 MC46PSRTPADA2
 46" Portable table, 2 seat
 210 Lbs
 \$762.00

 MC46PSRTPADA3
 46" Portable table, 3 seat
 233 Lbs
 \$1,168.00





#### **Square Table**

Portable thermoplastic perforated steel square table.

 MC46PSTP MC46PSTPDP
 46" Sq. Square Table MC46PSTPADA2
 259 Lbs \$869.00

 MC46PSTPADA2 MC46PSTPADA3
 46" Sq. Square, 2 seat MC46PSTPADA3
 259 Lbs \$964.00

 MC46PSTPADA3
 46" Sq. Square, 3 seat
 251 Lbs \$914.00









#### 32 Gal. Perf. Receptacle

This 11 ga metal has thermoplastic coating in variety of colors.

Lids and liners sold		32 Gal. Pe	•	32 Gal. D	og Troch	
		<u>32 Gai. Fe</u>	11.	<u> 32 Gai, D</u>	og masn	
32 Gal Perf round	81 Lbs	MCPS32LR	\$336.00	MCP	SDP32	\$399.00
Surface Mount	6 Lbs	MCPSLRSM	\$59.00	MCP	SDPSM	\$59.00
In Ground Mount	6 Lbs	MCPSLRIG	\$59.00	MCP	SDPIG	\$59.00
						5
		Dome Top		Flat Top		nnet top
		MCDT		MCFT	MC	ABT
		10 Lbs		20 Lbs	26	Lbs

\$ 129.00





9 Lbs \$49.00

#### **Perforated Colors:**



\$ 189.00

\$ 122.00

# **Strap Steel Amenities**



Custom Color Available \$ 125.00 Per Color




## Beautify your street scape with Maintenance-FREE Elegant Strap Steel

A. 32 Gal recept w/snuffer top	340Lbs	SSHRLRCS	\$1,274.00
B. Cigarette Snuffer	80 Lbs	SSCS	\$1,577.00
C. 32 gal "V" Style litter receptacle	250 Lbs	SSVSLR32	\$1,199.00
C. "V" Style cigarette snuffer w/bowl	80 Lbs	SSVCS	\$609.00
D. 48" Backless Bench	150 Lbs	SSABB48	\$762.00
D. 72" Backless Bench	180 Lbs	SSABB72	\$1,099.00
E. 36"W x 24"H Planter	300 Lbs	SSAP362432	\$1,087.00
F. 48" Contour Bench	240 Lbs	SSCB48	\$1,147.00
F. 72" Contour Bench	300 Lbs	SSCB72	\$1,577.00





# **Iron Valley Amenities**



A. 48" Bench with back	170 Lbs	IVB48PC	\$1,049.00
A. 60" Bench with back	190 Lbs	IVB60PC	\$1,175.00
A. 72" Bench with back	210 Lbs	IVB72PC	\$1,331.00
A. 96" Bench with back	260 Lbs	IVB96PC	\$1,823.00
B. 45 Gal recept Flat Lid	340 Lbs	IVILRPC	\$1,213.00
C. 30" dia. x 25"h w/liner	290 Lbs	<b>IVPLANTER</b>	\$1,019.00

D. 48" Backless Bench	115 Lbs	IVBB48PC	\$881.00
D. 60" Backless Bench	140 Lbs	IVBB60PC	\$999.00
D. 72" Backless Bench	165 Lbs	IVBB72PC	\$1,147.00
D. 96" Backless Bench	215 Lbs	IVBB96PC	\$1,556.00
E. Ahstray top/rain cover	10 Lbs	IVAT	\$179.0
F. Rain Cover	12 Lbs	IVATC	\$171.00
G. 3 Bin Oval Recycling	390 Lbs	IVRC3R	\$1,998.0
, ,			

# **Solar Charge Station**



#### **Solar Charge Station**

- Standard 4 USB ports, 2 Apple, 2 Andriod
- · 2.1 amp fast charge
- 100 watt solar panel
- 7 amp hour sealed lead acid battery back-up
- · Gray or black color hub housing
- 1 1/2" O.D. Pole

 KCSSUF
 Umbrella Kit
 156 Lbs
 \$ 2,167.00

 KCSSSR
 Ring Kit
 165 Lbs
 \$ 1,831.00

If purchased to go with a concrete table an umbrella bracket is required

Table Purchased Separately



Great For: Malls, Courtyards, Parks, Resorts, Pools Amusements, Schools, Colleges, Fairs



Makes places people friendly
Allows people to charge multiple devices!
Keeps people at your outdoor facility longer!
Great addition to any venue!

### Powder Coating Colors:



# Bike Storage & Repair Stations

#### RepairSTAN TM Bicycle Repair Stand

- 52 5/8"H x 18"W x 1 7/8" L
- Allen Wrenches: 2.5, 3, 4, 5, 6, 8mm
- · Adjustable Wrench
- Headset Wrench
- · Pedal Wrench
- Open Wrenches 8, 9, 10, 11mm
- · Tire Lever
- · Phillips Screwdriver
- Straight Screwdriver
- Surface mount plate for bolt down

MBRSCM Powder Coated Repair Stand 80 Lbs \$695.00
MBRSGM Galvanized Repair Stand 80 Lbs \$695.00



#### Phil Up Air Pump

- 5"H x 12"W x 14" L
- · Steel housing with an aluminum handle
- Presta and Shrader valve head\
- 160 PSI Air Gauge
- · Electro polish stainless finish
- Surface mount plate for bolt down

MBRSSM Fill Up Station 22 Lbs \$ 797.00



#### Vertical Single Bike Storage

- 28" H x 28" D x 3 1/4" W
- 1/2" and 5/8" Steel Bar
- Mounts one bicycle vertically to the wall of a garage, basement, or other storage area.
- Galvanized "G" or Powder Coated Finsih "C"

MBBSVIGWMGalvanized Wall Rack7 Lbs\$ 79.00MBBSVICWMPowder Coated Wall Rack7 Lbs\$ 89.00

These are ideal for apartment/residential use



2020

## **Bike Racks**

**Kay Park Recreation** offers a variety of bicycle parking racks, including vertical bar style bike racks, loop style bicycle racks, as well as some unique low profile, circle, horseshoe and triangle bicycle parking racks. A similar item is offered specifically for skateboards and scooters. We have bicycle parking racks for any application.



#### **Vinyl Plastisol T-Post Bike Rack**

Made of 2" pipe tube and 1/2" loops. Base is made of 3/16" HR steel plate. PVC coated with UV and fungus resistant plastisol to a thickness of 1/8".

TPBRVPSM Surface Mount Bike Rack

19 Lbs **\$ 169.00** 

Thicker, Softer Protection help prevent scrapes and cuts.





**№** 

WARNING: Cancer and Reproductive Harm www.P65Warnings.com




#### **Horseshoe Style Bike Rack**

Made of 2 3/8" O.D. steel pipe with surface mount base plate for bolting down. Available in hot dip galvanized or powder coated finish. Specify powder coat color. 2 bikes can be locked to it. One each side.

MHS2GSM MHS2CSM Galvanized Horseshoe Rack 33 Powder Coated Horseshoe Rack 33

32 Lbs **\$ 288.00** 32 Lbs **\$ 314.00** 



#### **Triangle Style Bike Rack**

A unique design made of 2 3/8" O.D. steel tubing frame with 3/4" solid steel rod triangles to lock bikes to. Comes in a variety of powder coat color finishes. Bike spaces are figured one between each triangle and one on each side of the end frames. (Loading from both sides.) So this bike rack can hold 7 bikes.

**TRBR7C** 50" Length, 7 Spaces

85 Lbs **\$ 775.00** 

Powder Coating Colors:

White	Tan	Yellow	Shamrock Green	Forest Green	Lexing Green	Red	Burgundy	Royal Blue	Black

15/8" O.D. Loop Style Bike Rack
A popular modern design and economically priced. Made of 15/8" O.D. schedule 40 pipe, these units come with either a hot-dip galvanized finish, or powder coated. Custom colors are available to match your surroundings. Comes as either an in-ground mount or with flanges for surface mounting. (The number of spaces is figured at one bicycle per loop and one at each end.)

In Gro	<u>ound</u>			Galva	anized	Powder C	Coated
Length	Spaces	Loops					
15"	3	1	12 Lbs	611GIG	\$79.00	611CIG	\$99.00
39"	5	3	28 Lbs	613GIG	\$202.00	613CIG	\$236.00
71"	7	5	43 Lbs	615GIG	\$280.00	615CIG	\$325.00
88"	9	7	70 Lbs	617GIG	\$383.00	617CIG	\$438.00
113"	11	9	86 Lbs	619GIG	\$472.00	619CIG	\$540.00
Surfac	e Moun	<u>t</u>		<u>Galvar</u>	<u>nized</u>	Powder (	<u>Coated</u>
Length	Spaces	Loops					
15"	3	1	13 Lbs	611GSM	\$135.00	611CSM	\$151.00
39"	5	3	36 Lbs	613GSM	\$259.00	613CSM	\$292.00
71"	7	5	51 Lbs	615GSM	\$338.00	615CSM	\$393.00
88"	9	7	70 Lbs	617GSM	\$438.00	617CSM	\$493.00
113"	11	9	92 Lbs	619GSM	\$529.00	619CSM	\$607.00





#### 2 3/8" O.D. Loop Style Bike Rack

Super heavy duty modern design unit. This model is made of 2 3/8" O.D. schedule 40 pipe, with either a hot-dip galvanized finish, or powder coated. Custom colors are available. Comes as either an in-ground mount, or with flanges for surface mounting. (The number of spaces is figured at one bicycle per loop and one at each end.)

<u>In Gro</u>	<u>und</u>			Galvanized Powder Coa			r Coated
Length	Spaces	Loops					
15"	3	1	25 Lbs	621GIG	\$134.00	621CIG	\$146.00
39"	5	3	58 Lbs	623GIG	\$338.00	623CIG	\$388.00
71"	7	5	83 Lbs	625GIG	\$460.00	625CIG	\$506.00
88"	9	7	109 Lbs	627GIG	\$574.00	627CIG	\$640.00
113"	11	9	134 I bs	629GIG	\$ 686 00	629CIG	\$ 754 00

Surface	e Mou	<u>nt</u>		<u>Galv</u>	<u>anized</u>	Powder (	<u>Coated</u>
Length	Spac	es Loops					
15"	3	1	25 Lbs	621GSM	\$190.00	621CSM	\$209.00
39"	5	3	58 Lbs	623GSM	\$405.00	623CSM	\$440.00
71"	7	5	83 Lbs	625GSM	\$517.00	625CSM	\$562.00
88"	9	7	109 Lbs	627GSM	\$640.00	627CSM	\$688.00
113"	11	9	134 Lbs	629GSM	\$743.00	629CSM	\$810.00





**Powder Coating Colors:** 

	0								
White	Tan	Yellow	Shamrock Green	Forest Green	Lexing Green	Red	Burgundy	Royal Blue	Black

## **Vertical Bar Bike Racks**



<u>"J" \</u>	Style Bike Racks		
1052	5' galvanized, 8 spaces	74 Lbs	\$ 369.00
1052C	5' powder coated., 8 spaces	74 Lbs	\$ 477.00
1082	8' galvanized., 14 spaces	93 Lbs	\$ 438.00
1082C	8' powder coated, 14 spaces	93 Lbs	\$ 573.00
1102	10' galvanized, 18 spaces	122 Lbs	\$ 486.00
1102C	10' powder coated., 18 spaces	122 Lbs	\$ 648.00
1162	16' galvanized, 28 spaces	174 Lbs	\$ 799.00
1162C	16' powder coated., 28 spaces	174 Lbs	\$ 1,069.00
1202	20' galvanized, 36 spaces	234 Lbs	\$ 998.00
1202C	20' powder coated., 36 spaces	234 Lbs	\$ 1,324.00
1100	Anchor	3 Lbs	\$ 24.00

Colors:

number.

## Vertical Bar Bike Racks

- 1 5/8" O.D. Frame
- 1" O.D. Tube Stall
- · Powder coated 'C'
- Specify Color

1052 5' Galvanized 8 Spaces Bike Rack Only



## American Made Quality with an Affordable Price




#### "W" Style Bike Racks

7052	5' galvanized, 8 spaces	82 Lbs	\$ 320.00
7052C	5' powder coated., 8 spaces	82 Lbs	\$ 428.00
7082	8' galvanized., 14 spaces	98 Lbs	\$ 374.00
7082C	8' powder coated, 14 spaces	98 Lbs	\$ 509.00
7102	10' galvanized, 18 spaces	124 Lbs	\$ 460.00
7102C	10' powder coated., 18 spaces	124 Lbs	\$ 620.00
7162	16' galvanized, 28 spaces	180 Lbs	\$ 732.00
7162C	16' powder coated., 28 spaces	180 Lbs	\$1,002.00
7202	20' galvanized, 36 spaces	239 Lbs	\$ 916.00
7202C	20' powder coated., 36 spaces	239 Lbs	\$ 1,240.00
1100	Anchor	3 Lbs	\$ 24.00



#### "A" Style Bike Racks

5052	5' galvanized, 8 spaces	83 Lbs	\$ 351.00
5052C	5' powder coated., 8 spaces	83 Lbs	\$ 459.00
5082	8' galvanized., 14 spaces	98 Lbs	\$ 405.00
5082C	8' powder coated, 14 spaces	98 Lbs	\$ 540.00
5102	10' galvanized, 18 spaces	126 Lbs	\$ 489.00
5102C	10' powder coated., 18 spaces	126 Lbs	\$ 651.00
5162	16' galvanized, 28 spaces	182 Lbs	\$ 784.00
5162C	16' powder coated., 28 spaces	182 Lbs	\$1,054.00
5202	20' galvanized, 36 spaces	241 Lbs	\$ 925.00
5202C	20' powder coated., 36 spaces	241 Lbs	\$ 1,240.00
1100	Anchor	3 Lbs	\$ 24.00



- · Anchor bolts sold separately.

	Lgth	Spa	aces		
4052	5'	6	Double Side	54 Lbs	\$218.00
4052C	5'	6	Double Side	54 Lbs	\$307.00
4102	10'	12	Double Side	107 Lbs	\$418.00
4102C	10'	12	Double Side	107 Lbs	\$615.00
4100	-	-	Anchor Set	3 Lbs	\$22.00



Quick Ship Galvanized ONLY\*

Custom color available upon agreed RAL number.

#### **Heritage Steel Bike Rack**

- "Old World" design
- 3/4" Solid Square Steel
- 12" High
- · Specify color when ordering

SSABR6 6' Length, 5 spaces each side







#### **Circle Style Bike Rack**

- Circular Wheel Stalls 5/8" Steel Rod
- 2 3/8" O.D. Galvanized Frame
- 12" High
- Breaks Down to Reduce Freight

Help Make Your Area Bike Friendly!

Lgth	Spaces			In Gro	ound	Surface	Mount	Porta	able
5	4	Single Side	61 Lbs	3051	\$276.00	3051SM	\$312.00	3051P	\$312.00
5'	4	Single Side	61 Lbs	3051C	\$360.00	3051SMC	\$396.00	3051PC	\$396.00
5'	8	Double Side	87 Lbs	3052	\$376.00	3052SM	\$407.00	3052P	\$399.00
5'	8	Double Side	87 Lbs	3052C	\$459.00	3052SMC	\$490.00	3052PC	\$483.00
10'	7	Single Side	96 Lbs	3101	\$443.00	3101SM	\$474.00	3101P	\$467.00
10'	7	Single Side	96 Lbs	3101C	\$539.00	3101SMC	\$570.00	3101PC	\$563.00
10'	14	Double Side	140 Lbs	3102	\$581.00	3102SM	\$607.00	3102P	\$615.00
10'	14	Double Side	140 Lbs	3102C	\$677.00	3102SMC	\$703.00	3102PC	\$711.00

## **Portable Benches - With Back**



Portable benches are 2 3/8" O.D. galvanized tube with 1 1/16" cross brace and portable leg style to allow for mobility. These benches are perfect for indoor or outdoor use and drilled to accept 2" x 4" slats or 2" x 10" planks. Great for parks, locker rooms, ball diamonds, or soccer fields etc.

#### **Treated SYP Wood 2x4" Slat Bench**

**62PGPS** 6' Treated SYP 2x4'' 107 Lbs **\$ 234.00 82PGPS** 8' Treated SYP 2x4'' 127 Lbs **\$ 256.00** 



#### **Aluminum 2x4" Slat Bench**

62PGAS 6' Aluminum, 2x4" slats 82PGAS 8' Aluminum, 2x4" slats 90 Lbs \$ 404.00 90 Lbs \$ 491.00

Same Durable Frame Just Choose Your Plank!





#### Treated SYP Wood 2x10" Plank Bench

 62PGP
 6' Treated SYP, 2x10"
 96 Lbs
 \$ 211.00

 82PGP
 8' Treated SYP, 2x10"
 111 Lbs
 \$ 227.00

 152PGP
 15' Treated SYP, 2x10"
 187 Lbs
 \$ 410.00

#### Frame Plus Hardware

 2PG26
 FRAME ONLY for 6'
 48 Lbs
 \$149.00

 2PG28
 FRAME ONLY for 8'
 50 Lbs
 \$149.00

 2PG315
 FRAME ONLY for 15'
 76 Lbs
 \$245.00

#### Change "G" to "C" for powder coat frame.

2 Legs Can be powder coated for \$20.00 3 Legs Can be powder coated for \$30.00



#### **Recycled Plastic 2x4" Slat Bench**

 62PGRPS
 6' Recycled plastic, 2x4" 2 Legs
 110 Lbs
 \$ 476.00

 82PGRPS
 8' Recycled plastic, 2x4" 3 Legs
 153 Lbs
 \$ 697.00





82PGRPS Recycled Plastic

#### See Plank Options Page 94

#### Recycled Plastic 2x10" Plank Bench

**62PGRRP** 6' Recycled plastic, 2x10" **82PGRRP** 8' Recycled plastic, 2x10" (3 Legs) 108 Lbs **\$ 376.00** 167 Lbs **\$ 533.00** 







#### Aluminum 2x10" Plank Bench

6' Aluminum, 2x10" 69 Lbs **\$ 263.00** 80 Lbs **\$ 296.00** 62PGA 8' Aluminum, 2x10" 82PGA 15' Aluminum, 2x10" 152PGA 127 Lbs \$ 535.00 **212PGA** 21' Aluminum, 2x10" 165 Lbs \$ 749.00

## Same Durable Frame Just Choose Your Plank!




Powder Coat Price Pg. 66

#### Fiberglass 2x10" Plank Bench

6' Fiberglass, 2x10" 8' Fiberglass, 2x10" 101 Lbs **\$ 391.00** 119Lbs **\$ 535.00** 62PGF 82PGF 189 Lbs \$ 993.00 15' Fiberglass, 2x10" **152PGF** 





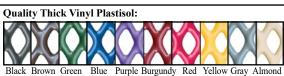
Fiberglass

#### Vinyl Plastisol 2x10" Plank Bench

62PGVP 6' Vinyl Plastisol 2x10" 130 Lbs \$ 497.00 \$ 572.00 8' Vinyl Plastisol 2x10" 82PGVP 147 Lbs 152PGVP 15' Vinyl Plastisol 2x10" 260 Lbs \$ 1,054.00

## Impact Absorbing, Kid Friendly Coating!

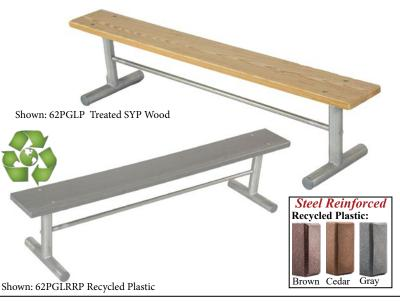




WARNING: Cancer and Reproductive Harm www.P65Warnings.com



## **Portable Benches - NO Back**



Portable benches are 2 3/8" O.D. galvanized tube with 1 1/16" cross brace and portable leg style to allow for mobility. These benches are perfect for indoor or outdoor use. Great for parks, locker rooms, ball diamonds, or soccer fields etc. These benches are only available with 2" x 10" plank seats, 6', 8', or 15'. 15 foot bench has 3 legs.

#### Treated SYP Wood 2x10" Plank Bench

62PGLP	6' Treated SYP, 2x10"	54 Lbs	\$ 133.00
82PGLP	8' Treated SYP, 2x10"	65 Lbs	\$ 144.00
152PGLP	15' Treated SYP, 2x10"	105 Lbs	\$ 245.00

#### Recycled Plastic 2x10" Plank Bench

<b>62PGLRRP</b> 6' Recycled plastic, 2x10"	54 Lbs	\$ 290.00
<b>62PGLRRP</b> 6' Recycled plastic, 2x10" <b>82PGLRRP</b> 8' Recycled plastic, 2x10"	86 Lbs	\$ 316.00



#### Aluminum 2x10" Plank Bench

62PGLA	6' Aluminum, 2x10"	42 Lbs	\$ 153.00
82PGLA	8' Aluminum, 2x10"	49 Lbs	\$ 176.00
152PGLA	15' Aluminum, 2x10"	74 Lbs	\$ 299.00


#### Frame Plus Hardware

2PGL26	FRAME ONLY for 6'	32 Lbs	\$ 107.00		
2PGL28	FRAME ONLY for 8'	34 Lbs	\$ 107.00		
<b>2PGL315</b>	FRAME ONLY for 15'		\$ 173.00		
Change "G" to "C" for powder coat frame.					
2 Legs Can be powder coated for \$20.00					

2 Legs Can be powder coated for \$20.00 3 Legs Can be powder coated for \$30.00

## Fiberglass 2x10" Plank Bench

62PGLF	6' Fiberglass, 2x10"	64 Lbs	\$ 271.00
82PGLF	8' Fiberglass, 2x10"	95 Lbs	\$ 366.00
152PGLF	15' Fiberglass, 2x10"	113 Lbs	\$ 583.00





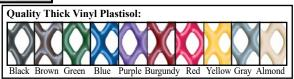
# Shown: 62PGIVP Blue Vinyl Plastisol

#### Vinyl Plastisol 2x10" Plank Bench

62PGLVP	6' Vinyl Plastisol 2x10"	71 Lbs	\$ 262.00
82PGLVP	8' Vinyl Plastisol 2x10"	81 Lbs	\$ 292.00
152PGLVP	15' Vinyl Plastisol 2x10"	139 Lbs	\$ 598.00

Impact Absorbing, Kid Friendly Coating!

Cancer and Reproductive Harm www.P65Warnings.com
Fiberglass & Vinyl Plastisol





## **Stationary Benches - NO Back**

Stationary benches are 2 3\*8" O.D. galvanized tube with in-ground leg style to allow for permanent installation. These benches are perfect for indoor or outdoor use. Great for parks, locker rooms, ball diamonds, soccer fields, etc. These benches are only available in 2" x 10" planks. Add \$26.00 to price for surface mount and "SM" to the model number.

#### **Treated SYP Wood 2x10" Plank Bench**

62SGLP	6' Treated SYP, 2x10"	54 Lbs	\$ 122.00
82SGLP	8' Treated SYP, 2x10"	62 Lbs	\$ 131.00
152SGLP	15' Treated SYP, 2x10"	103 Lbs	\$ 219.00



#### Recycled Plastic 2x10" Plank Bench

 62SGLRRP 6' Recycled plastic, 2x10" 2 legs
 48 Lbs
 \$ 260.00

 82SGLRRP 8' Recycled plastic, 2x10" 3 Legs
 72 Lbs
 \$ 295.00



#### Aluminum 2x10" Plank Bench

62SGLA	6' Aluminum, 2x10"	41 Lbs	\$ 138.00
82SGLA	8' Aluminum, 2x10"	44 Lbs	\$ 159.00
152SGLA	15' Aluminum, 2x10"	69 Lbs	\$ 274.00

#### Frame Only

 28GL26
 FRAME ONLY for 6'
 28 Lbs
 \$82.00

 28GL28
 FRAME ONLY for 8'
 28 Lbs
 \$82.00

 28GL315
 FRAME ONLY for 15'
 42 Lbs
 \$113.00

Change "G" to "C" for powder coat frame.

2 Legs Can be powder coated for \$20.00 3 Legs Can be powder coated for \$30.00



#### Fiberglass 2x10" Plank Bench

 62SGLF
 6' Fiberglass, 2x10"
 65 Lbs
 \$ 271.00

 82SGLF
 8' Fiberglass, 2x10"
 65 Lbs
 \$ 355.00

 15' Fiberglass, 2x10"
 98 Lbs
 \$ 561.00

## **Commercial Quality**



#### Vinyl Plastisol 2x10" Plank Bench

 62SGLVP 6' Vinyl Plastisol 2x10"
 69 Lbs
 \$ 241.00

 82SGLVP 8' Vinyl Plastisol 2x10"
 78 Lbs
 \$ 275.00

 152SGLVP 15' Vinyl Plastisol 2x10"
 140 Lbs
 \$ 553.00

Thicker, Softer Protection For Long-Lasting Quality.





Surface Mount

Add \$26.00 to price for surface mount and "SM" to the model number.



62SGLVP

Vinyl Plastisol

## **Stationary Benches - With Back**



**Stationary Benches With Back**Stationary Benches are 2 3/8" O.D. galvanized tube with in-ground leg style to allow for permanent installation. These benches are perfect for indoor or outdoor use. Great for parks, locker rooms, ball diamonds, soccer fields, etc. Add \$26.00 to price for surface mount and "SM" to the model number.

### **Treated SYP Wood 2x4" Slat Bench**

6' Treated SYP 2x4" 8' Treated SYP 2x4" 98 Lbs **\$ 208.00** 117 Lbs **\$ 229.00** 62SGPS 82SGPS



### **Aluminum 2x4" Slat Bench**

6' Aluminum, 2x4" slats 8' Aluminum, 2x4" slats 70 Lbs **\$ 374.00** 80 Lbs **\$ 464.00** 



#### **Treated SYP Wood 2x10" Plank Bench**

6' Treated SYP, 2x10" 8' Treated SYP, 2x10" 87 Lbs 103 Lbs \$ 179.00 \$ 195.00 82SGP 152SGP 15' Treated SYP, 2x10" 180 Lbs \$ 361.00

#### Frame Only

FRAME ONLY for 6' FRAME ONLY for 8' FRAME ONLY for 15' 35 Lbs **\$ 116.00** 35 Lbs **\$ 116.00** 2SG26 2SG28 2SG315 60 Lbs \$ 153.00

> 2 Legs Can be powder coated for \$20.00 3 Legs Can be powder coated for \$30.00



#### Shown: 82SGRPS Cedar Recycled Plastic

#### Recycled Plastic 2x4" Slat Bench

 62SGRPS
 6' Recycled plastic, 2x4" 2 Legs
 100 Lbs
 \$ 432.00

 82SGRPS
 8' Recycled plastic, 2x4" 3 Legs
 145 Lbs
 \$ 626.00







Surface Mount Add \$26.00 to price for surface mount and "SM" to the model number.



**Standard** In-Ground Mount

# **Stationary Benches - With Back**

#### Recycled Plastic 2x10" Plank Bench

**62SGRRP** 6' Recycled plastic, 2x10" 2 Legs 85 Lbs \$ 333.00 82SGRRP 8' Recycled plastic, 2x10" 3 Legs 130 Lbs \$ 463.00







#### Aluminum 2x10" Plank Bench

 62SGA
 6' Aluminum, 2x10"
 61 Lbs
 \$ 233.00

 82SGA
 8' Aluminum, 2x10"
 98 Lbs
 \$ 267.00

 152SGA
 15' Aluminum, 2x10"
 111 Lbs
 \$ 544.00

 21' Aluminum, 2x10"
 136 Lbs
 \$ 681.00




#### Fiberglass 2x10" Plank Bench

 62SGF
 6' Fiberglass, 2x10"
 93 Lbs
 \$ 359.00

 82SGF
 8' Fiberglass, 2x10"
 109 Lbs
 \$ 508.00

 152SGF
 15' Fiberglass, 2x10"
 169 Lbs
 \$ 969.00





#### Vinyl Plastisol 2x10" Plank Bench

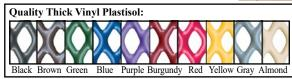
 62SGVP 82SGVP
 6' Vinyl Plastisol 2x10"
 121 Lbs \$ 476.00

 82SGVP 8' Vinyl Plastisol 2x10"
 136 Lbs \$ 518.00

 152SGVP 15' Vinyl Plastisol 2x10"
 253 Lbs \$ 985.00

Thicker, Softer Protection For Long-Lasting Quality.







Cancer and
Reproductive Harm
www.P65Warnings.com
Fiberglass & Vinyl Plastisol

## **Dugout Benches and Crowd Barricades/Fencing**



#### **Double Shelf-Back Players Bench**

A frame that is fabricated of 2" x 2" x 3/16" aluminum angle for extra long life and rigidity. The seat is a 2" x 12" wide. The double wide self is designed for players who like to sit up on the backrests of benches, as well as providing a place to put gloves, bat bags, etc. up off the ground. Assembly required.

 15DSBPBA
 15' Double shelf-back bench
 196 Lbs
 \$ 976.00

 21DSBPBA
 21' Double shelf-back bench
 275 Lbs
 \$ 1,327.00

 27DSBPBA
 27' Double shelf-back bench
 357 Lbs
 \$ 1,833.00



#### **Scorers Table**

A frame that is fabricated of 2 3/8" O.D. pipe and hot dip galvanized after fabrication. Center cleat holds top level and the a 1 5/16" cross braces stabilize this extra heavy duty frame. Tops and seats are Anodized Aluminum planks close proximity to the action. Available in 6' or 8' lengths. Call for custom length models. School color powder coated aluminum planks available at additional charge.

**6J2GA1S** 6' One sided scorer table 152 Lbs **\$490.00 \$152 Lbs** 8' One sided scorer table 165 Lbs **\$544.00** 



#### **Crowd Barricade**

- · Continuous interlocking barricade
- Easy set-up and tear down
- Ballasted with 3 gallons of water to a filled weight
- · UV resistant polyethylene
- · Advertising space
- Green or Yellow

WALL4296 42" H x 96" L crowd barricades 33 Lbs \$ 170.00 WALLGATE Gate barricade 18 Lbs \$ 113.00



#### **Sport Fence**

- · Light-weight temporary fence
- PVC pipe and mesh panels
- · Break-away mechanism
- Available in white or black
- No special tools required

Great for multiple applications:

- Multiple use athletic fields
- Special Events
- Crowd Control
- Construction Blockades

**SFI42120** 42" H x 120" L Sport barricade 22 Lbs \$ **170.00** 

### **Bleacher Sun Shades**


Keep patrons at your next event longer by shading them from the baking hot sun! Providing shade can reduce the temperature on the bleacher by nearly 20 degrees Fahrenheit and give fans up to 95% UV protection! Our shade fabric is woven, high-density polyethylene and is warranted for five years against failure due to rot, UV deterioration or faulty workmanship. The framework is top-quality, cold-rolled, flo-coated galvanized steel. It comes with embedment poles and easy installation instructions. (Surface mount poles are optional. Add 'SM' to the model number and add \$325.00 to the price.) Note: Shades are not designed for snow loads and must be removed in winter and when forecasted winds are over 75 mph. Standard colors below. Custom colors available.



### Shades for 10 Row Bleachers - 15', 21', or 27'

Model	Dim.	Typical Bleacher	Typical #	Weight	Price
		Dim.	of Occupants		
BS2218	18' L x 22' D x 12'H	15' L x 20'W	100	480 Lbs	\$ 8,899.00
BS2422	24' L x 22' D x 12'H	21' L x 20'W	140	598 Lbs	\$ 11,539.00
BS3022	30' L x 22' D x 12H	27' L x 20'W	180	651 Lbs	\$ 12,968.00

#### **Shade Covers Colors:**





### Shades for 5 Row Bleachers - 15', 21', or 27'

Model	Dim.	Typical Bleacher	1 ypicai #	weignt	Price
		Dim.	of Occupants		
BS1812	18' L x 12' D x 9'H	15' L x 9'W	50°	355 Lbs	\$ 5,573.00
BS2412	24' L x 12' D x 9'H	21' L x 9'W	70	410 Lbs	\$ 6,387.00
BS3012	30' L x 12' D x 9'H	27' L x 9'W	90	500 Lbs	\$ 6,981.00

### **Dugout/Scorers Table Shade Covers**

Offered to meet the increasing demand to provide shade to players to give them a break from the baking hot sun! Providing shade reduces the temperature in the dugout, gives them a break from harmful UV rays. Shade fabric is super-tough woven, high density polyethylene and is warranted for five years against failure due to rot, UV deterioration, or faulty workmanship. The framework is top-quality, cold rolled, flo-coat galvanized shell. It comes with poles for in-ground embedding as standard. (Surface mount plate poles are optional. Add 'SM' to the model number and add \$325.00 to the price.) Note: Shades are not designed for snow loads and must be removed in winter and when and when forecasted winds are over 75 mph. Standard colors below. Custom colors available.

DS1012G	10'W x 12'L x 8'H	232 Lbs	\$ 4,124.00
<b>DS1016G</b>	10'W x 16'L x 8'H	260 Lbs	\$ 4,589.00
<b>DS1018G</b>	10'W x 18'L x 8'H	275 Lbs	\$ 5,198.00
DS1020G	10'W x 20'L x 8'H	295 Lbs	\$ 5,414.00





**Design standards:** The bleachers shall be designed to support, in addition to their weight, a uniformly distributed live load of not less than 120 pounds per square foot of gross horizontal projection of the bleachers. All seat and foot plank members shall be designed to support no less than 125 pounds per liner foot, over a 6 foot span, multi-span condition. Bleachers shall be designed to resist, with or without live load, horizontal wind load of 30 pounds per square foot of gross vertical projection. They shall be designed to resist, in additional to the live load, sway forces applied to the seats, in a direction parallel to the direction of the seat plank, 24 pounds per linear foot of seat plank, and separately, in a direction perpendicular to the direction of seats, 10 pounds per linear foot of seat plank.



### Kay's Vertical Bar Guard Rails (V4) 4" Spaced

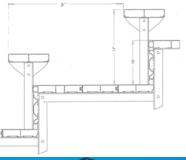
Kay Park's Vertical Bar Guard Rails (Patented #404-141) were introduced to the outdoor portable bleacher industry, an innovation whose time has come. Vertical galvanized steel bars eliminate the "ladder effect" and a possible toe - hold for climbing on the guardrails. The possibility of accidents and serious injury and liability can be reduced by using vertical bar railing. This is part of Kay Park's continuing effort to make good products even better since 1954. We urge you to plan your purchases on the side of safety. Please note that Kay Park's 3 & 4 Row Low Rise Bleachers are EXEMPT from current guard rail rules because they are less than 30" high. Model numbers with 'V4' include Vertical Bar Guard Rails.



### **Full Width Footboards (F4)**

Many of the various recent codes for outdoor bleacher seating require any opening more than 30" above the ground be small enough so that a 4" sphere cannot pass through. Kay Park has designed a system using two footboards and one riser plank. This system fills the space underneath the seats from the 4th row up to meet the 4" sphere guideline. Double footboards add a lot of comfort and peace of mind to the spectators. Model numbers with 'F4' include the double footboards and riser planks.

NEW! Extruded riser provides even more strength and easier aisle assembly!



### **Fully Enclosed Deck**

Many of the various recent codes for outdoor bleacher seating require any opening more than 30" above the ground be small enough so that a 4" sphere cannot pass through. Kay Park has designed a system using tongue and grove planks for added strength and complete enclosure. Extruded riser provides even more strength and easier aisle assembly! Call for Pricing.



### **Custom Bleacher Wrap**

Add custom wrap to your new bleachers for the finished look or add to older bleachers to add school spirit.

- Custom Design (Logo)
- Up to 60" Wide Panels Sections
- Direct Print to Mesh
- Full Color Bleed
- Gromments for Easy Assembly
- Call for Pricing

### **BLA Series Aluminum Angle Frame**

Aluminum frames fabricated from a combination of 2" x 2" x 3/16" 6061-T6 alloy aluminum angles and channel using a punched and bolted type construction for maximum strength and safety. All main frame components are pre-assembled with large 1/2" diameter bolts, lock washers and nuts. This bolted aluminum frame provides strong joints that will not develop- weld cracks. Model number with a 'BLA' are aluminum frames.

### **BLG Series Galvanized Steel Frame**

Steel frames are fabricated from A36 alloy steel angles using full welds at all joints to give added strength. A combination of 2" x2" x 3/16" and 1 3/4" x 1 3/4" x 3/16" angles are used, as required, for strength throughout each frame. Connecting "X" braces are 1 1/2" wide by 1/4" thick A36 alloy steel. For greatest protection and longest life, all parts are hot-dip galvanized after fabrication. Model numbers with a 'BLG' are galvanized steel frames.

### **Aisles & Handrails**

Your local code may require one or more aisles and handrails. We do custom bleachers but some typical aisles are a 48" wide center aisle with handrail or a 36" wide aisle for an end aisle. Aisles require double footboards and risers and meet 4" opening guidelines. Heavy duty non-slip step up indicator tape is placed on each step for safety. Model numbers with '48AHR' include a 48" wide center aisle with handrail. Model numbers with '36A' include a 36" end aisle. Contact a sales rep for pricing.

### **Wheelchair Cut Outs**

Check with your local code to see if they require wheelchair cut outs. The double wheelchair space allows for two wheelchairs and a companion to sit directly beside each wheelchair. Add 'DWCS' to the model number.

### **Bleacher Plank Specifications**

Aluminum: Seat planks 6063-T6 extruded aluminum which is clear anodized to standard 204-R1 specification. Standard 8" rise per row uses 2" x 10" seats and low rise 6" rise uses 2" x 12" seats. Walk boards are 2" x 10" 6063-T6 extruded mill finish aluminum. End caps (anodized) and hold down clips are also extruded aluminum. Powder coated colors also available. Call for Details. Model numbers with a "Row#A" row number followed by an 'A' are aluminum planks. \*\*Backrests available\*\*. Fully enclosed decking also available.







# CALL 1-800-553-2476 FOR A CUSTOMIZED QUOTE TODAY!



#### Press Box

- · Sliding or fixed windows Tempered
- · Air Conditioner / Heat Cut out
- Built-in Shelving
- Wood Stud Walls
- · Metal Siding & Roof
- · Locatable, Primed Aluminum Door
- 12' x 8' or 18' x 8' Standard Size
- Over 20 Available Colors



### BleaChairs TM

- · Plastic-contoured seat
- · Lumbar support
- · Includes mounting hardware and caps
- · Create a VIP seating area

## **Elevated Bleachers**



Kay Park's Elevated Bleachers are made to the same high standards and have the same superior features as our non-elevated bleachers. They are backed by our 60 plus years of expertise in building commercial outdoor recreation products. They are safety-equipped with vertical bar guardrails (V4)(patent #404-141) and double width footboards with risers beneath the seats (F4), our elevated bleachers meet the 4" sphere guideline in recent building codes. Standard sizes are 5, 8, 10 and 15 rows and come in many different lengths, and seating capacities. Our bleacher specialist can help you determine placement of entrance stairs, wheelchair ramps, wheelchair spaces and aisles ways to best suit your space, needs and code requirement.

Call 1-800-553-2476 to get your custom quote.



- Entrance Stairs
- Wheelchair Ramps
- Wheelchair Spaces
- Aisles
- Other Custom Options

Standard Elevated Sizes:

5, 8, 10 & 15 Rows

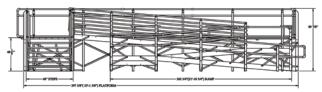
Available in many different lengths, & seating capacities.

CALL 1-800-553-2476 FOR A CUSTOMIZED QUOTE TODAY!

ADA Ramps



Add ADA seating to existing
Non-compliant bleachers as
Featured in:
Dec. '14 Athletic Business



Fully Customizable

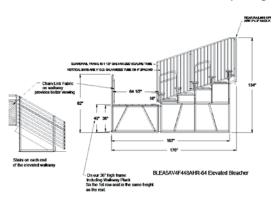




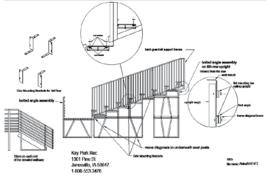
Companion seats:



Standard 5, 8, 10 & 15 Rows - Many length, seating capacities & configuration!

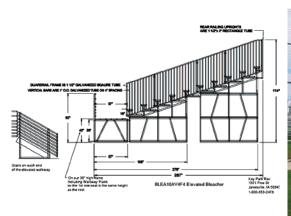








Have unique needs? We can work with you!!





Drawings available. Call Us! 1-800-553-2476

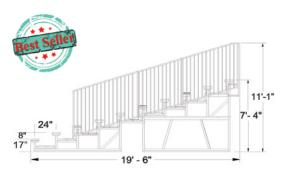


10 Row Basics: Every 10 row includes; Safe Vertical Bar guard Rails, Double Footboards & Risers that meet the 4" Guidelines.

**Local Code May Require:** 

- -Optional ADA Spaces
- -Optional Aisles

Ask about our Powder Coating Options! Custom color coating any or all bleacher parts.



### 10 Row Standard 8" Rise Bleachers

4.7			-
Δ	1112	inum	ı Frame

Model	Seat Plank
BLA10A15V4F4	Aluminum, 2x10 seat plank
BLA10A21V4F4	Aluminum, 2x10 seat plank
BLA10A27V4F4	Aluminum, 2x10 seat plank
BLA10VP15V4F4	Plastisol, 2x10 seat plank
BLA1015V4	Frame only, incl. hardware

### Strong 2" x 2" x 3/16" Angles & Channels

Rows	Length	Weight	# Seats	Price
10	15'	2155 Lbs	100	\$ 8,955.00
10	21'	2805 Lbs	140	\$ 11,688.00
10	27'	3484 Lbs	180	\$ 15,326.00
10	15'	2962 Lbs	100	\$ 10,988.00
10	15'	1625 Lbs	100	\$ 5,410.00

### Galvanized Steel Frame

Model	Seat Plank
BLG10A15V4F4	Aluminum, 2x10 seat plank
BLG10A21V4F4	Aluminum, 2x10 seat plank
BLG10A27V4F4	Aluminum, 2x10 seat plank
BLG10VP15V4F4	Plastisol, 2x10 seat plank
BLG1015V4	Frame only, incl. hardware
48AHR	48" Aisle & handrail

#### 1 3/4" x 1 3/4" x 2" x 2" x 3/16" Angles

					· ·	
	Rows	Length	Weight	# Seats	Price	
k	10	15'	2535 Lbs	100	\$ 9,035.00	
k	10	21'	3355 Lbs	140	\$ 11,796.00	
k	10	27'	4155 Lbs	180	\$ 15,016.00	
	10	15'	3185 Lbs	100	\$ 11,324.00	
	10	15'	1614 Lbs	100	\$ 5,364.00	
			120 Lbs		\$ 645.00	
\ .			75 T 1		0.00	



### **Jiffy Mover For 10 Row**

Kay Park's Jiffy Mover "crank-up" unit is fast and easy to use for just one person. Special care has gone into the Jiffy design to reduce tongue weight for easier maneuvering by hand if needed. Primarily designed for transporting 10 row, 15', 21', and 27', long bleachers. Top recommended speed is 5 MPH. Aluminum frame bleachers only.

36" Aisle (15' units end only

,		
Complete Systems	- (Permanently stays w/ bleacher.)	
JIF1015	10 Row, 15' long-complete system	665 Lbs \$ <b>3,421.0</b> 0
JIF1021	10 Row, 21' long-complete system	722 Lbs \$ <b>3,560.0</b> 0
JIF1027	10 Row, 27' long-complete system	777 Lbs <b>\$ 4,052.00</b>





Optional ADA Wheelchair Spaces for any Bleacher.

**DWCS** Double Space \$135.00

#### 8 Row Basics:

Every 8 row includes; Safe Vertical Bar guard Rails, Double Footboards & Risers that meet the 4" Guidelines.

**Local Code May Require:** 

- -Optional ADA Spaces
- -Optional Aisles



### **8 Row Standard 8" Rise Bleachers**

### Aluminum Frame

Model	Seat Plank
BLA8A15V4F4	Aluminum, 2x10 seat plank
BLA8A21V4F4	Aluminum, 2x10 seat plank
BLA8A27V4F4	Aluminum, 2x10 seat plank
BLA8VP15V4F4	Plastisol, 2x10 seat plank
BLA815V4	Frame only, incl. hardware

### Strong 2"x 2"x 3/16" Angles & Channels

Rows	Length	Weight	# Seats	Price
8	15'	2036 Lbs	80	\$ 7,292.00
8	21'	2592 Lbs	112	\$ 9,293.00
8	27'	3158 Lbs	144	\$ 11,538.00
8	15'	2325 Lbs	80	\$ 8,666.00
8	15'	1317 Lbs	80	\$ 4,193.00

1 3/4" x 1 3/4" x 2" x 2" x 3/16" Angles

# Seats Price

\$ 9,235.00

\$4,307.00

\$ 516.00

80 112 144

80

80

### Galvanized Steel Frame

Model BLG8A15V4F4 BLG8A21V4F4 BLG8A27V4F4 BLG8VP15V4F4	Seat Plank Aluminum, 2x10 seat plank Aluminum, 2x10 seat plank Aluminum, 2x10 seat plank Plastisol, 2x10 seat plank	Rows	Length 15' 21' 27' 15'	Weight 2006 Lbs 2640 Lbs 3367 Lbs 2601 Lbs
BLG815V4	Frame only, incl. hardware	8	15'	1271 Lbs
48AHR 36A	48" Aisle & handrail			120 Lbs



### **Jiffy Mover For 8 Row**


Kay Park's Jiffy Mover "crank-up" unit is fast and easy to use for just one person. Special care has gone into the Jiffy design to reduce tongue weight for easier maneuvering by hand if needed. Primarily designed for transporting 8 row, 15', 21', and 27', long bleachers.

Top recommended speed is 5 MPH. Aluminum frame bleachers only.

Complete Systems	- (Permanently stays w/ bleacher.)	,-
JIF815	8 Row, 15' long-complete system	525 Lbs \$ <b>3,083.00</b>
JIF821	8 Row, 21' long-complete system	582 Lbs \$ <b>3,178.00</b>
JIF827	8 Row, 27' long-complete system	642 Lbs \$ <b>3,409.00</b>

### When Ordering Bleachers

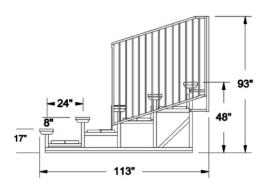
We advise that you check your local requirements for such things as aisle, guardrails, ADA, or other requirements. Building codes may vary by year written and by group who issues them (IBC, UBC, BOCA, SBC, NFPA, etc.)



#### 5 Row Basics:


5 row includes Safe Vertical Bar guard Rails, Double Footboards & Risers that meet the 4" Guidelines.

Local Code May Require: -Optional ADA Spaces -Optional Aisles



### 5 Row Standard 8" Rise Bleachers

Aluminum Fi	rame	Stro	ong 2" x 2	" x 3/16" A	Angles &	& Channels
Model	Seat Plank	Rows	Length	Weight	# Seats	Price
BLA5A15V4F4	Aluminum, 2x10 seat plank	5	15'	1063 Lbs	50	\$ 3,902.00
BLA5A21V4F4	Aluminum, 2x10 seat plank	5	21'	1423 Lbs	70	\$ 5,111.00
BLA5A27V4F4	Aluminum, 2x10 seat plank	5	27'	1735 Lbs	90	\$ 6,355.00
BLA5VP15V4F4	Plastisol, 2x10 seat plank	5	15'	1255 Lbs	50	\$ 4,484.00
BLA515V4	Frame only, incl. hardware	5	15'	667 Lbs	50	\$ 2,168.00
Galvanized S	teel Frame	1 3/	4" x 1 3/4	"x 2"x 2	" x 3/16"	"Angles
Model	Seat Plank	Rows	Length	Weight	# Seats	Price
BLG5A15V4F4	Aluminum, 2x10 seat plank	5	15'	1124 Lbs	50	\$ 3,681.00
BLG5A21V4F4	Aluminum, 2x10 seat plank	5	21'	1494 Lbs	70	\$ 5,232.00
BLG5A27V4F4	Aluminum, 2x10 seat plank	5	27'	1863 Lbs	90	\$ 6,402.00
BLG5VP15V4F4	Plastisol, 2x10 seat plank	5	15'	1450 Lbs	50	\$ 4,708.00
BLG515V4	Frame only, incl. hardware	5	15'	718 Lbs	50	\$ 2,284.00



# 5 Row 6" Low Rise Bleachers

48" Aisle & handrail 36" Aisle (15' units end only)

Aluminum Frame		Stro	ng 2" x 2	" <b>x 3/16</b> " A	Angles &	Channels
Model	Seat Plank	Rows	Length	Weight	# Seats	Price
BLRA5A15V4F4	Aluminum, 2x12 seat plank	5	15'	925 Lbs	50	\$ 3,675.00
BLRA5A21V4F4	Aluminum, 2x12 seat plank	5	21'	1273 Lbs	70	\$ 4,399.00
BLRA5A27V4F4	Aluminum, 2x12 seat plank	5	27'	1419 Lbs	90	\$ 6,076.00
BLRA515V4	Frame only, incl. hardware	5	15'	561 Lbs	50	\$ 1,91600

# Galvanized Steel Frame Model Seat Plank

Model
BLRG5A15V4F4
BLRG5A21V4F4
BLRG5A27V4F4
BLRG515V4

## Aluminum, 2x12 seat plank Aluminum, 2x12 seat plank Aluminum, 2x12 seat plank Frame only, incl. hardware

# 1 3/4" x 1 3/4" x 2" x 2" x 3/16" Angles

120 Lbs 75 Lbs

\$ 433.00

\$ 649.00

Rows	Length	Weight	# Seats	Price
5	15'	1063 Lbs	50	\$ 3,531.00
5	21'	1456 Lbs	70	\$ 4,744.00
5	27'	1820 Lbs	90	\$ 6,025.00
5	15'	668 Lbs	50	\$ 2,027.00
* T:		1021 1		

<sup>\*</sup> Rise to 6" per row \* First row seat is 12" high



### Jiffy Mover For 5 Row

Kay Park's Jiffy Mover "crank-up" unit is fast and easy to use for just one person. Special care has gone into the Jiffy design to reduce tongue weight for easier maneuvering by hand if needed. Primarily designed for transporting 5 row 15', 21', and 27', long bleachers. Top recommended speed is 5 MPH. Aluminum frame bleachers only.

Complete Systems JIF51521 JIF527	- (Permanently stays w/ bleacher.) 5 Row, 15' & 21' long-complete system 5 Row, 27' long-complete system		\$ 1,518.00 \$ 1,997.00
Component Models JIF5JACK	- 5 row model only- (Transferable Parts) 5 Row, jack only (1 total)	40 Lbs	\$ 224.00
JIF5WT1521	5 Row, wheel and tongue (1 total) 15', 21'	175 Lbs	\$ 559.00
JIF5WT27	5 Row, wheel and tongue (1 total) 27'	205 Lbs	\$ 641.00
JIF5FRM1521	5 Row, frame parts (1 per bleacher) 15', 21'	70 Lbs	\$ 880.00
JIF5FRM27	5 Row, frame parts (1 per bleacher) 27'	95 Lbs	\$ 954.00



### 5 Row 8" Rise Bleachers- No Rails & 1 Footboard

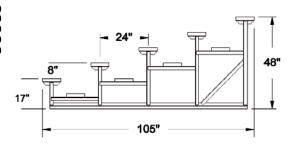
Aluminum	Frame	Stron	ıg 2" x 2'	"x 3/16" A	ngles &	Channels
Model	Seat Plank	Rows	Length	Weight	# Seats	Price
BLA5A15	Aluminum, 2x10 seat plank	5	15'	395 Lbs	50	\$ 1,820.00
BLA5A21	Aluminum, 2x10 seat plank	5	21'	573 Lbs	70	\$ 2,412.00
BLA5A27	Aluminum, 2x10 seat plank	5	27'	708 Lbs	90	\$ 3,130.00
BLA5VP15	Plastisol, 2x10 seat plank	5	15'	587 Lbs	50	\$ 2,794.00
BLA515	Frame only, incl. hardware	5	15'	166 Lbs	50	\$ 750.00

### Galvanized Steel Frame

Guituillea	. Ottoti i i uilio			
Model	Seat Plank	Rows	Length	Weig
BLG5A15	Aluminum, 2x10 seat plank	5	15'	523
BLG5A21	Aluminum, 2x10 seat plank	5	21'	756
BLG5A27	Aluminum, 2x10 seat plank	5	27'	947
BLG5VP15	Plastisol, 2x10 seat plank	5	15'	704
BLG515	Frame only, incl. hardware	5	15'	293

# 13/4" x 13/4" x 2" x 2" x 3/16" Angles

Rows	Length	Weight	# Seats	Price
5	15'	523 Lbs	50	\$ 1,881.00
5	21'	756 Lbs	70	\$ 2,574.00
5	27'	947 Lbs	90	\$ 3,257.00
5	15'	704 Lbs	50	\$2,899.00
5	15'	293 Lbs	50	\$872.00



### 5 Row 6" Low Rise Bleachers- No Rails & 1 Footboard

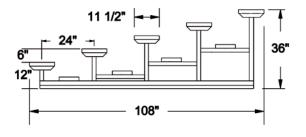
Aluminum	Frame	Stro	ng 2" x 2	?" x 3/16".	Angles &	Channels
Model	Seat Plank	Rows	Length	Weight	# Seats	Price
BLRA5A15	Aluminum, 2x12 seat plank	5	15'	395 Lbs	50	\$ 1,887.00
BLRA5A21	Aluminum, 2x12 seat plank	5	21'	573 Lbs	70	\$ 2,610.00
BLRA5A27	Aluminum, 2x12 seat plank	5	27'	708 Lbs	90	\$ 3,454.00
BLRA515	Frame only, incl. hardware	5	15'	166 Lbs	50	\$ 609.00

# Galvanized Steel Frame

Model	Seat Plank
BLRG5A15	Aluminum, 2x12 seat plank
BLRG5A21	Aluminum, 2x12 seat plank
BLRG5A27	Aluminum, 2x12 seat plank
BLRG515	Frame only, incl. hardware

### 1 3/4" x 1 3/4" x 2" x 2" x 3/16" Angles

Length	Weight	# Seats	
15'	533 Lbs	50	\$ 1,999.00
21'	756 Lbs	70	\$ 2,781.00
27'	947 Lbs	90	\$ 3,265.00
15'	273 Lbs	50	\$ 769.00
	15' 21' 27'	15' 533 Lbs 21' 756 Lbs 27' 947 Lbs	15' 533 Lbs 50 21' 756 Lbs 70 27' 947 Lbs 90



# Jiffy Mover For 5 Row

Kay Park's Jiffy Mover "crank-up" unit is fast and easy to use for just one person. Special care has gone into the Jiffy design to reduce tongue weight for easier maneuvering by hand if needed. Primarily designed for transporting 5 row, 15', 21', and 27', long bleachers. Top recommended speed is 5 MPH. Aluminum frame bleachers only.

Complete Systems	- (Permanently stays w/ bleacher.)	
JIF51521	5 Row, 15' & 21' long-complete system	291 Lbs <b>\$ 1,518.00</b>
JIF527	5 Row, 27' long-complete system	395 Lbs <b>\$ 1,997.00</b>

<b>Component Models</b>	- 5 row model only- (Transferable Parts)
TIDETACIZ	5 D 1 1 (1) (1)

Component Models	- 5 TOW INDUCTIONITY (Transfer abic raits)		
JIF5ĴACK	5 Row, jack only (1 total)	40 Lbs	\$ 224.00
JIF5WT1521	5 Row, wheel and tongue (1 total) 15', 21'	175 Lbs	\$ 559.00
JIF5WT27	5 Row, wheel and tongue (1 total) 27'	205 Lbs	\$ 641.00
JIF5FRM1521	5 Row, frame parts (1 per bleacher) 15', 21'	70 Lbs	\$ 880.00
JIF5FRM27	5 Row, frame parts (1 per bleacher) 27'	95 Lbs	\$ 954 .00



2020

## **4 Row Bleachers**

24



85'

40'

## 4 Row Standard 8" Rise

# Aluminum Frame

Model BLA4A15V4F4 BLA4A21V4F4 BLA4A27V4F4 BLA4VP15V4F4 **BLA415V4** 

Seat Plank Aluminum, 2x10 seat plank Aluminum, 2x10 seat plank Aluminum, 2x10 seat plank Plastisol, 2x10 seat plank Frame only, incl. hardware

### Galvanized Steel Frame

Model
BLG4A15V4F4
BLG4A21V4F4
BLG4A27V4F4
BLG4VP15V4F4
BLG415V4
48AHR

Seat Plank Aluminum, 2x10 seat plank Aluminum, 2x10 seat plank Aluminum, 2x10 seat plank Plastisol, 2x10 seat plank Frame only, incl. hardware 48" Aisle & handrail 36" Aisle (15' units end only

4 Row Basics:

Available with or without; Safe Vertical Bar guard Rails, Double Footboards & Risers that meet the 4" Guidelines.

**Local Code May Require:** 

- -Optional ADA Spaces
- -Optional Aisles

#### Design Standards:

Please refer to pages 70 & 71 for design standards. Please call 1-800-553-2476 for specification

#### Strong 2" x 2" x 3/16" Angles & Channels

Rows	Length	Weight	# Seats	Price
4	15'	850 Lbs	40	\$ 3,384.00
4	21'	1138 Lbs	56	\$ 4,452.00
4	27'	1388 Lbs	72	\$ 5,543.00
4	15'	1004 Lbs	40	\$ 4,315.00
	15'	553 Lbs	40	\$ 1,963.00

#### 1 3/4" x 1 3/4" x 2" x 2" x 3/16" Angles

Rows	Length	Weight	# Seats	Price
4	15'	930 Lbs		\$ 3,318.00
4	21'	1261 Lbs	56	\$ 4,342.00
4	27'	1579 Lbs	72	\$ 5,517.00
4	15'	1097 Lbs	40	\$ 4,530.00
4	15'	634 Lbs	40	\$1,952.00
		120 Lbs		\$ 378.00
		75 Lbs		\$ 566,00

88"

### 4 Row Standard 8" Rise - No Rails & 1 Footboard

Strong 2" x 2" x 3/16" Angles & Channels Aluminum Frame Mo

Alummum	rianic		8		0	
Model	Seat Plank	Rows	Length	Weight	# Seats	Price
BLA4A7.5	Aluminum, 2x10 seat plank	4	7.5	189 Lbs		\$ 864.00
BLA4A15	Aluminum, 2x10 seat plank	4	15'	322 Lbs	40	\$ 1,393.00
BLA4A21	Aluminum, 2x10 seat plank	4	21'	458 Lbs	56	\$ 1,898.00
BLA4A27	Aluminum, 2x10 seat plank	4	27'	571 Lbs	72	\$ 2,442.00
BLA4VP15	Plastisol, 2x10 seat plank	4	15'	598 Lbs	40	\$ 2,248.00
BLA415	Frame only, incl. hardware	4	15'	139 Lbs	40	\$ 584.00

# Galvanized Steel Frame Model Seat Plank

BLG4A7.5 BLG4A15 BLG4A21 BLG4A27 BLG4VP15 **BLG415** 

Aluminum, 2x10 seat plank Aluminum, 2x10 seat plank Aluminum, 2x10 seat plank Aluminum, 2x10 seat plank Plastisol, 2x10 seat plank Frame only, incl. hardware

#### 1 3/4" x 1 3/4" x 2" x 2" x 3/16" Angles

Rows	Length	Weight #	# Seats	Price
4	7.5'	240 Lbs	20	\$ 890.00
4	15'	418 Lbs	40	\$ 1,452.00
4	21'	605 Lbs	56	\$ 2,022.00
4	27'	758 Lbs	72	\$ 2,523.00
4	15'	563 Lbs	40	\$ 2,267.00
4	15'	234 Lbs	40	\$ 669.00

1 3/4" x 1 3/4" x 2" x 2" x 3/16" Angles

240 Lbs

418 Lbs 605 Lbs

758 Lbs

234 Lbs

Weight # Seats Price

20

56

72

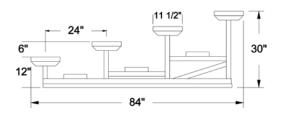
\$ 933.00 \$1,553.00

\$ 2,138.00

\$ 2,693.00

\$ 582.00





- 4 Row Basics:
- -This page has NO Guardrails -This page has No Double
  - Footboard & Risers
- **Local Code May Require:**
- -Optional ADA Spaces
- -Optional Aisles

### 4 Row 6" Rise - No Rails & 1 Footboard

Aluminum Frame		Stra	ong 2" x 2	x 3/10".	Angles o	Channels
Model	Seat Plank	Rows	Length	Weight	# Seats	Price
BLRA4A7.5	Aluminum, 2x12 seat plank	4	7.5'	198 Lbs	20	\$ 886.00
BLRA4A15	Aluminum, 2x12 seat plank	4	15'	316 Lbs	40	\$ 1,502.00
BLRA4A21	Aluminum, 2x12 seat plank	4	21'	447 Lbs	56	\$ 2,065.00
BLRA4A27	Aluminum, 2x12 seat plank	4	27'	563 Lbs	72	\$ 2,599.00
BLRA415	Frame only, incl. hardware	4	15'	130 Lbs	40	\$ 505.00

Rows Length

15

21

27

15

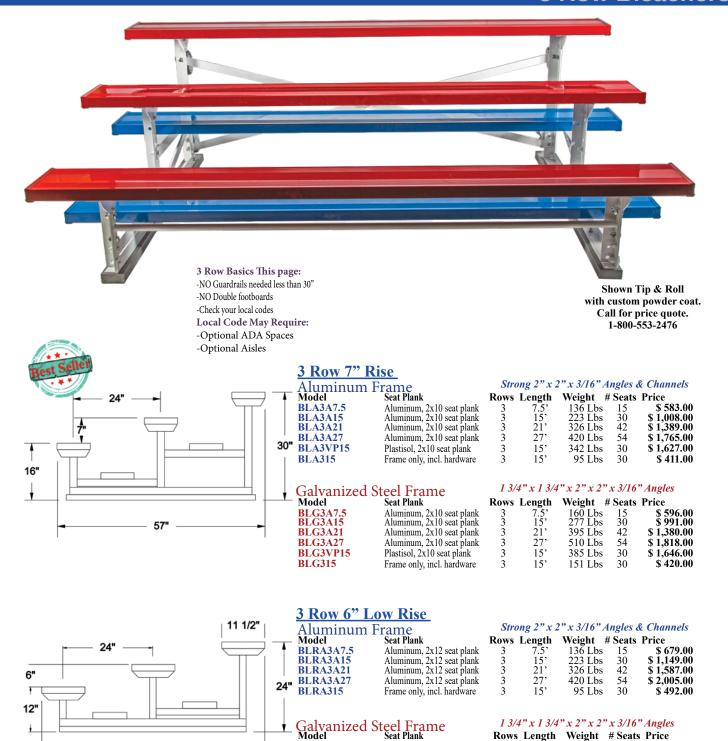
### Galvanized Steel Frame

TITOUCI	Scat I min
BLRG4A7.5	Aluminum, 2x12 seat plank
BLRG4A15	Aluminum, 2x12 seat plank
BLRG4A21	Aluminum, 2x12 seat plank
BLRG4A27	Aluminum, 2x12 seat plank
BLRG415	Frame only, incl. hardware

6" Low Rise Bleachers ("LR")

Aisle and handrails NOT required by many codes when:

- \* 11 1/2 Wide seat planks
- \* Rise to 6" per row
- \* First row seat is 12" high



6" Low Rise Bleachers ("LR")

Aisle and handrails NOT required by many codes when:

60"

- \* 11 1/2 Wide seat planks
- \* Rise to 6" per row
- \* First row seat is 12" high

#### When Ordering Bleachers

BLRG3A7.5

BLRG3A15

BLRG3A21

BLRG3A27

**BLRG315** 

We advise that you check your local requirements for such things as aisle, guardrails, ADA, or other requirements. Building codes may vary by year written and by group who issues them (IBC, UBC, BOCA, SBC, NFPA, etc.)

Aluminum, 2x12 seat plank

Aluminum, 2x12 seat plank

Aluminum, 2x12 seat plank

Aluminum, 2x12 seat plank

Frame only, incl. hardware

Rows Length

3 3

3

3

7.5 15'

21', 27'

15

Weight # Seats Price

15

30

42

54

30

160 Lbs 277 Lbs

395 Lbs

510 Lbs

151 Lbs

\$ 705.00 \$ 1,136.00 \$ 1,572.00

\$ 1,995.00

\$418.00

# 2 Row, Back2Back & Bleacher Renovation

### 2 Row 8" Rise Bleachers

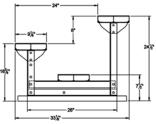
Aluminum	i Frame
Model	Seat Plank
BLA2A7.5	Aluminum, 2x10 seat plank
BLA2A15	Aluminum, 2x10 seat plank
BLA2A21	Aluminum, 2x10 seat plank
BLA2A27	Aluminum, 2x10 seat plank
BLA215	Frame only, incl. hardware

### Strong 2"x 2"x 3/16" Angles & Channels

	,		,	
Rows	Length	Weight #	# Seats	Price
2	7.5'	83 Lbs	10	\$ 427.00
2	15'	145 Lbs	20	\$ 728.00
2	21'	225 Lbs	28	\$ 999.00
2	27'	260 Lbs	36	\$ 1,284.00
2	15'	77 Lbs	20	\$ 331.00

Great for Multiple Courts

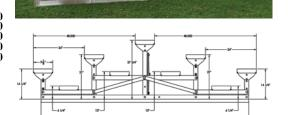




& Fields!

3 Row 7" Rise Back 2 Back Bleachers

Strong 2"x 2"x 3/16" Angles & Channels Aluminum Frame Model Seat Plank Rows Length Weight # Seats Price \$ 1,244.00 \$ 1,729.00 \$ 2,354.00 7.5' 15' 21' 27' BLDA3A7.5 Aluminum, 2x10 seat plank 240 Lbs **BLDA3A15** Aluminum, 2x10 seat plank 299 Lbs BLDA3A21 Aluminum, 2x10 seat plank 561 Lbs **BLDA3A27** Aluminum, 2x10 seat plank 690 Lbs \$3,056.00 BLDA315 Frame only, incl. hardware 164 Lbs \$ 732.00



### **Bleacher Renovation**



Tired of replacing wood planks?

Switch to Aluminum!



Before & After



Custom ADA ramps. FREE Quotes Call Today.



**Great For Rentals!** 

**Minimal Storage Space** 

One Person can Easily Transport and Set Up



# 15-20 MINUTE SET UP



# "Quick Seat" Bleachers - (Patent Pending)

"Quick Seat" is easy and economical way to provide temporary seating with a good visibility for everyone.

Can be set up as one long continuous bleacher by attaching end-to-end eliminating guard rails between each section.

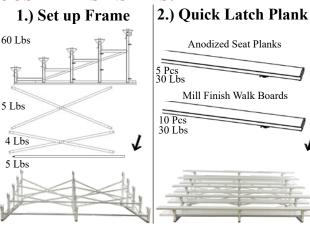
Quick seats can be sized to accommodate just a few or large crowds (100s of people) all with minimal effort

Standard 5 row unit includes guardrail double footboards and risers. Also available in 2 and 3 row. (Guardrails NOT required)

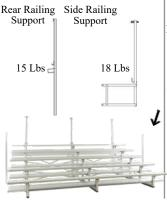
BLQA5A15V4F4 5 Row 15' Long Complete 990 Lbs \$ 6,840.00

- Sports Events
- Entertainment Shows
- School Activities
- Speakers
- Multi Purpose Room
- Demonstrations
- Training
- Concerts

# JUST 4 EASY STEPS:



# 3.) Pin Railing Uprights



### 4.) Pin on Railings



### Tip & Roll System

Kay Park Tip & Roll Bleachers are particularly suitable for your indoor seating that must be moved from one activity to another. Non-marring sills prevent scuffing of floors. Their special length rear extension and clearance above the floor makes tipping either aluminum or galvanized frames in 3, 4, & 5 row models, without railing. Tipping will be easiest with aluminum frames. The set of four 5" casters set contains 2 casters with brakes.

NOT available on 8 & 10 row bleachers

L	ength	Rise			3 Row		4 Row		5 Row	
Г	15' 21'	8"	4-5" Casters 4-5" Casters							
	27,	8"	6-5" Casters							
l	15'	6"	1 5" Casters	31 I be	RI TRI R315	\$ 184 00	BLTRLR415	\$ 205.00		
l	21'	6"	4-5" Casters	31 Lbs	BLTRLR321	\$ 216.00	BLTRLR421	\$ 228.00		
L	27'	6"	6-5" Casters	44 Lbs	BLTRLR327	\$ 258.00	BLTRLR427	\$ 251.00		

Put Safety First! Easy to Move Tip & Roll





# Highway Towable Elevated Folding Stage

All-weather construction of **Galvanized Steel and Aluminum** 

# 2. Unfold It!



### **Standard Features:**

- 12 Volt Hydraulic Operating System
- Push Button Folding
- Adustable Stabilizing Jacks
- Telescopic Tonge
- LED Lights
- Electric Brakes
- Stairs
- Stationary Safety Rails
- Aluminum Deck
- Outlets
- Tandem Axel
- Optional Spare Tire
- Laminated Plywood Deck





# 3. Use It!



This customer loves his Speedy Stage! He brings his show to life with the Speedy Stage decked out!

### **Speedy Stage**

Stretch Budget 1 unit

Multiple

**Folded** 


**SPSTG27** 27'L x 8.5'W x 8.6'H 30'L x 8.5'W x 11.6' H

Unfolded

27'L x 16'W x 40"H 30'L x 20'W x 48"H

Tow 30'L x 8.5'W x 8.6'H 34'L x 8.5'W x 11.6'H Weight

4,850 Lbs 8,950 Lbs



Call for Price Quote Today! 1-800-553-2476

# **Speedy Bleacher - Highway Towable Bleacher**

# 1. Park It!



#### **Standard Features:**

- Vertical baluster bar guard rails (deters climbing) Pat. 404-141
- Hot-dip galvanized guard rail
- Heavy I-Beam main frame
- Aluminum seats & walk boards
- Stop, turn & clearance lights
- Electric brakes all four wheels
- 12-Volt hydraulic folding mechanism (self-contained battery & charger)
- Full 24" row spacing for today's taller people
- Telescoping tongue is removable

(EZ slide tongue roller system)

Semi-trailer type stabilizing jacks

(high sway-load capacity 35,000 Lbs static load each)

Easy
Push-Button
Operation!



- Lease to Own Options Available
- Share with City, School or Fair
- Rent to
  Generate Revenue

3. Use It!

### **Optional Features:**

- Full width footboards & risers
- 48" Aisle (reduces capacity by 27 seats)
- Sturdy aisle handrail
- Push button operated hydraulic jacks
- Goose-neck towing hitch (folds flat)
- Storage Basket



Seating for 300 People In less than 10 Minutes!

Call for Price Quotes Today! 1-800-553-2476

2020

# **Speedy Bleacher - Highway Towable Bleacher**

Call for Price Quotes Today! 1-800-553-2476



Create A Stadium Anywhere You Need The Seating!



Seating,
Where YOU need it,
When YOU need it,
FAST!

### Great for all of the following:

- Parades
- Baseball/Softball
- Football/Rugby
- Concerts
- Track/Cross Country
- Assemblies
- Graduation
- Tennis
- Soccer

- **Tournaments**
- Fairs/ Festivals
- Celebrations
- Speakers
- Training
- Arenas
- Golf
- Bands or on the sidelines.

# Speedy Bleacher - Highway Towable Bleacher







# **Invest Thoughtfully**

7 Row	Seating Capacity	Row Length	Static Jack Load Cap.	Width	Length	Tow Width	Tow Length	Tow Height	Total Weight	Tongue Weight
SPBL2707	108	27'	30,000#	13'6"	29'3"	102"	32'11"	8'11"	4,100 Lbs	Approx. 550Lbs
8 Row	Seating Capacity	Row Length	Static Jack Load Cap.	Width	Length	Tow Width	Tow Length	Tow Height	Total Weight	Tongue Weight
<b>SPBL2708</b>	123	27,	30,000#	15'6"	29'3"	102"	32'11"	8'11"	5154 Lbs	Approx. 700Lbs

# Speedy Bleachers can be Parked, Set Up & Ready to use In just 10 Minutes

9 Row	Seating Capacity	Row Length	Static Jack Load Cap.	Width	Length	Tow Width	Tow Length	Tow Height	Total Weight	Tongue Weight
SPBL3009	180	30'	140,000#	17'4"	31'6"	102"	35'1"	10'9"	8,830 - 9,480 Lbs	Approx. 1,270 Lbs
<b>SPBL4009</b>	234	39'	210,000#	17'4"	41'6"	102"	45'1"	10'9"	9,400 - 11,400 Lbs	Approx 1,600 Lbs
SPBL4509	270	45'	210,000#	17'4"	46'6"	102"	50'1"	10'9"	11,690 - 12,270 Lbs	Approx. 1,750 Lbs
10 Row	Seating Capacity	Row Length	Static Jack Load Cap.	Width	Length	Tow Width	Tow Length	Tow Height	Total Weight	Tongue Weight
SPBL3010	200	30'	140,000#	19'4"	31'6"	102"	35'1"	12'6"	8,730 - 9,470 Lbs	Approx. 1,175 Lbs
SPBL4010	260	39'	210,000#	19'4"	41'6"	102"	45'1"	12'6"	9,400 - 11,900 Lbs	Approx 1,550 Lbs
SPBL4510	300	45'	210,000#	19'4"	46'6"	102"	50'1"	12'6"	12,020 - 13,170 Lbs	Approx. 1,730 Lbs

# Options to fit your needs! CALL TODAY! 1-800-553-2476



Semi-Trailer type stabilizing jacks, 35,000 Lbs each. 4 jacks on 30' Speedy and 6 jacks on 40' & 45' Speedy. Operate from a standing position. Pat. No. 6,499,258



All Jacks are operated from the back side of the SPEEDY BLEACHER while you are in a full-upright standing position. (No stooping or squatting to operate numerous small jacks.) On 9 and 10 row units.



A Central Aisle & Sturdy Hand Rail are Good Safety Options. Come standard on 7 and 8 row units.



ADA wheelchair spaces! Includes required companion seats.



PCII 2 Passenger 22.1 cu ft. Flotation

PCIIGlitter 9'6"Lx5'3" Wx2'6"H **PCII** 9'6"Lx5'3" W x 2'6"H 260 Lbs \$2,496.00 260 Lbs \$2,293.00 PCIV 4 Passenger 30.4 cu ft. Flotation

PCIVGlitter 10'4"L x 5'3" W x 2'6"H 320 Lbs \$2,628.00 **PCIV** 10'4"L x 5'3" W x 2'6"H 320 Lbs \$2,420.00

### Reinforeced Fiberglass

Finish in bright eye catching colors! Std: Red, Blue Yellow, Shamrock, Green, and Forest Green.

### Steering Wheel

Is center mounted so either passenger can operate. (Steers like a car!) (Not confusing like a handle.)

### **Built-In Non Skid** Surface

on PCIV reat deck! (Not stick on strips.) Rear deck has raises perimeter to help prevent things from sliding off.

### **Anodized Aluminum Grab Rails**

around rear deck! (Hand rails also available for sides.)

### Front Marine-Grade Chromed Handles & Stainless Mooring Eye

on each side for convenience! (Mooring eyes or handles in other locations also available.

### **Direct Drive Paddle Wheel**

Is specially designed for greater speed and easier pedaling!

#### Resilient Vinyl Molding

All around perimeter helps absorb shocks!

### 100% Foam-Filled Pontoons

Boat floats level even if one pontoon is punctured! (Very important safety factor!)

#### Patented, Self-Draining Pedal Wells, Seats, and Pontoons

So water automatically drains out!



Green







Four Regreasable Bronze Bearings With easty-to-reach fittings. (Cuts downtime and lost profit!)







Glitter

Red

Blue Glitter

Yellow

Fuchsia Glitter

Red

Yellow

Shamrock

Hunter Green

# Kay Park Pedal Boats

Pedal boats by Kay Park Recreation are the best commercial-duty fiberglass pedal boats on the market. These pedal boats feature foam-filled pontoons, re-greasable bearings, and are self-draining, making them a trouble-free pedal boat choice for rental operations in public parks, camps and resorts.



### Virtually Maintenance-Free

"We've been buying Kay Park Pedal Cruisers for years. We've tried other pedal boats in the past, but we got tired of pulling them out to drain and repair them. Our Kay Park Pedal Cruisers stay in the water all season without giving us any trouble. We don't buy anything else!"

# The Difference is Kay's

-Aluminum Grab Rails

Are around rear deck! (Hand rails available for sides)

- Marine-Grade Chromed Handles

Are on each side for convenience!

- Resilient Vinyl Mouldings

Are all around the perimeter to help absorb shocks!

- Four Regreaseable Bronze Bearings

(This cuts downtime and lost profit!)

- Built-in Non-skid Surface


Are on PCIV rear deck! (NOT stick-on strips)

-Proven reliability - Safety Engineered

Don't Forget the Life Jackets! See page 93!



100% Foam Filled Virtually Unsinkable. Even a punctured pontoon still floats level. Big safety factor - self draining.





Canopy

This optional pedal boat accessory is perfect to protect riders from the hot sun. 25 Lbs.

Canopy

White

\$ 250.00



The direct drive feature and four convenient grease fittings minimize down time and maintenance cost. Disc paddle wheel made for easier pedaling, greater thrust.



**Boat Covers** 

Optional Marine grade boat covers are custom made to fit Kay Park Pedal Cruisers. Great to keep boats clean and prevent fading when not in use. 5 Lbs. Light Gray Color

PCIVCOVER

4 Passenger 2 Passenger \$ 375.00 \$ 375.00



Easy Steering

Handy wheel location, steers in direction you turn wheel. New, more responsive rudder design.



Self Draining

Never have to drain these boats! Any water that gets in automatically drains back into the lake. No drain plugs needed.

Stainless Steel

Optional stainless steel hardware is available. Consider this option if boats will be used in salt water

SS Stainless steel hardware

\$ 250.00



### **NuCanoe - Classic**

Specs:	Classic 10	Classic 12
Length:	10'	12'
Beam (Width):	42"	42"
Height:	13-16"	12-16"
Draft:	4-6"	4-6"
Hull Weight:	59 Lbs	77 Lbs
Seating Capacity:	1 - 2 ppl	1-3 ppl
Max Weight Capacity:	450 Lbs	525 Lbs
Maximum Auxiliary Power:	2 Hp or	2 Hp or
	equivalent	equivalent
Price:	\$ 699.00	\$ 824.00

Each Boat comes w/ 2 Plastic Bench Seats



Tough Molded Plastic





VIRTUALLY UNSINKABLE

## Options For Classic-"C" Frontier-"F"



### **Bench Seat**

Bench seat for the classic NuCanoe that comes with two thumbscrews for securing into the hull of the NuCanoe."C"

KPNC3040 Classic Bench Seat 3.5 Lbs \$50.00



### 360° Pinnacle Seat

360 mobility is just an added feature, the Pinnacle seat features breathable fabric XL seat bottom and adjustable lumbar. "F"

 KPNC3000
 360 Pinnacle Seat - No Base
 9.6 Lbs
 \$350.00

 KPNC3001
 360 Pinnacle Seat - R360 Low Base
 9.6 Lbs
 \$250.00



#### Transport Dolly

The transport dolly makes it easy to transport your NuCanoe boat on land. From your roof rack, truck or trailer to the water with just the snap of button. "C" AND "F"

KPNC2610 Transport Cart

5 Lbs \$120.00



### <u>U-Joint Tiller Ext.</u>

Tiller extension handle is great to use with a trolling motor. The hand telescopes from 32-54" for easy motor control from the center or rear seat. "C" AND "F"

KPNC7110 U-Joint Tiller Extension 3 Lbs \$75.00



### <u>Transom Motor Plate</u>

Protect your Transom while using a motor and prevent any water from coming in through the Transom hole. Plate is made of 1/4" thick Marine starboard.
"C" AND "F"

KPNC7100 Transom Motor Plate

8 oz **\$25.00** 



### One Wave Paddle

275 cm aluminum wave paddle for effortless paddling. "C" AND "F"

KPNC8070 275cm Aluminum Paddle 42 oz \$85.00

# **NuCanoe - Options & Life Jackets**

### **NuCanoe - Frontier**

Specs:	Frontier 10	Frontier 12
Length:	10'	12'
Beam (Width):	39"	41"
Height:	11-17"	12-17"
Draft:	3-5"	3-5"
Hull Weight:	62 Lbs	77 Lbs
Seating Capacity:	1 - 2 ppl	1-3 ppl
Max Weight Capacity:	500 Lbs	650 Lbs
Maximum Auxiliary Power:	2 Hp or	2 Hp or
	equivalent	equivalent
Price:	\$ 1,34900	\$ 1,599.00



Each Boat includes (1) 360 Pinnacle Seat w/ Rigid 360 Low Base







### **Casting Bar**

Easily stand and fish confidently with the Frontier Casting Bar. Includes foam grip and paddle rest. Made from powder-coated aluminum. "F"

KPNC2450 Casting Bar

7 Lbs \$200.00



**Bow Motor Mount**Enable the use of a remote control. The Bow Motor Mount attaches via 3x1/4-20 screws and is made from 1" Marine Starboard. Compatible with: MinnKota Power Drive V2 Motor with MKA-21 Bracket MinnKota RipTide SP Motor with RTA-17 Bracket

KPNC7150 Bow Motor Mount

1.5 Lbs \$100.00

### Life Jackets: by MTI



### <u>Infant Life Jacket</u>

- Designed for infants 0-30Lbs
- Turns baby face up in seconds
- · Adjustable crotch strap and belly straps for secure fit
- · Strong bright grab loop is easy to spot in water
- Design buoyancy: 9Lbs, 6oz
- USCG Type II Approved
- One Size-Infant 0-30 Lbs



KPLJINF One Size - Infant 0-30 Lbs 1 Lbs



### <u>Youth Livery Life Jacket</u>

- · Lightweight and easy to put on
- · Open sides and three points of closure/adj. · Black yolk to combat sunscreen and other stains
- Design buoyancy: 11Lbs, 10oz

• USCG Type III Approved • One Size-Youth 50-90Lbs KPLJYTH Youth Size - Child 50-90 Lbs 1 Lbs



Logo Option: Minimum of 20 pieces 1 Color Set-Up Fee -- \$25.00 Each Jacket -- \$3.00 Ask About Quantity Discounts.

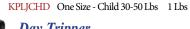
Perfect For **Boat** Rentals



### Child Livery Life Jacket

- Lightweight and easy to put on
- Open sides and three points of closure/adj.
- Crotch strap to secure child
- · Black yolk to combat sunscreen and other stains
- Design buoyancy: 7Lbs, 8oz
- USCG Type III Approved
- One Size- Child 30-50 Lbs







### <u>Day Tripper</u>

KPLJDAY Universal

- Black yolk to combat sunscreen and other stains
- Three buckle front closure can be adjusted
- Black interior helps hide stains
- Perfect for schools, camps, and outfitters
   USCG Type III Approved

- Design buoyancy: 16Lbs, 13oz
  One Size Chest 30" 52"



1 Lbs \$36.95



### **Adult Livery Sport**

- Durable 300d shell is soft and mildew resistant
- Three buckle front closure can be adjusted for open front for added ventilation
- · Perfect for schools, camps, and outfitters
- USCG Type III Approved
- Design buoyancy: 15Lbs, 8oz 19lbs
   Three Sizes XS/S Chest 30"-36" M/L Chest 36"-44" XL/2XL Chest 44"-56"

KPLJALD XS/S, M/L, & XL/2XL

1 Lbs \$42.95



# **Color Options**

#### Wood

Our standard wood in 2" x 10" and 2" x 4" is No. 1 Southern Yellow Pine. It is treated with the MCA -Micronized Copper Azole. This pressure treatment process penetrates the woods cellular structure giving it long-lasting resistance to decay and termites. Clean odorless, non-staining and non-irritating treatment is safe and better for the environment. NAHB Green approved. Other woods are available from time to time please inquire.



### Aluminum Plank

0663-T6 clear anodized to 204-R1, 2" x 10" OR 2" x 4" on benches. Anodized aluminum end caps. Bolts and aluminum clips furnished.



### **Recycled Plastic**

Post consumer waste plastic in 2" x 10", 2" x 4", or 2" x 3" sizes. Will be reinforced with steel ribs or supplied with three legs to prevent sag. Redwood color on windsor.




Cedar Redwood Brown Gray Green

### Iron Valley: pg. 59



### Fountain Colors: pg. 42 to 43



# Fiberglass

Bright Ultragel colors in standard white, champagne, yellow, red, blue, stoplight blue, shamrock green, forest green or ask about **custom colors**. Built with reinforcing core type construction.





WARNING: Cancer and Reproductive Harm www.P65Warnings.com

### Garden Valance: pg. 19

Umbrella Garden Valance UVFL7-TC page 19.



### Strap Steel: pg. 58



### **Concrete Options:**

Concrete colors and aggregate textures.

Smooth	Light Sand Blast	Perma Stone	Dura Brite
Dove Gray			
	- 1		
Terra Cotta		THE T	
Light Brown	<b>B</b> 48. 14		- Calle 1
Sand Tan			1500

# Powder Coating Colors:

White	Yellow	Red	Burgundy	Shamrock Green
ET-1391	ET-3394	ET-5394	PLX3270-04	PLXZ2817-04
White FDA - 09/10126	RAL 1016	RAL 3020	RAL 3003 S/G	RAL 6040
Forest	Royal	Forest Service	Black	<u>-</u> '
Green	Blue	Brown		
ET-6494	ET-73-40533	ET-73-8691	PLXZ158-80	
RAL 6004	RAL 5002	RAL 8014	RAL 9005	


### Vinylast Plastisol (PVC)

Heavy PVC coating on NO. 9 BY 3/4" expanded metal with 2" steel boarder. Plastisol is California compliant with reduced levels of pthalate. Available in assorted colors. Rectangle table tops are 30" wide and second seats are 10" wide, both have 2" vertical border. Standard langths




WARNING: Cancer and Reproductive Harm www.P65Warnings.com

### Shade Covers: pg. 73



Thermoplastic Colors: pg. 56-57









Thermoplastic Coated Economical Flattened Expanded Metal

Comfort	****	***	***
Thickness	130 mils	25-30 mils	25-30 mils
Vandal/ Graffiti Resistant	****	****	****
Material	Vinylast Plastisol	Thermoplastic	Thermoplastic
Design	Vinyl Plastisol Expanded Metal	Thermoplastic Perforated Steel	Thermoplastic Flattened Expanded Metal
Warranty	8 Year Limited Coating Warranty	5 Year Limited Coating Warranty	5 Year Limited Coating Warranty
Customer Comments	"Amazingly soft and durable! Same great "kid-friendly" coating used on the best playground equipment!"	"This glossy finish makes for easy clean up!"	"We could purchase more for our money!"



WARNING: Cancer and Reproductive Harm www.P65Warnings.com

#### **Terms & Conditions:**

Terms: Net 30 days from date of invoice to those with approved credit. A 1½% per month finance charge will be applied to payments not made within 60 days from invoice date. Current prices apply at time of shipment. We reserve the right to change specifications and prices without notice. Kay Park Recreation also accepts Visa, MasterCard, and Discover credit cards. Please note that on credit card orders, the credit card will be charged at the time of shipment.

Prices: All prices F.O.B. Factory and most products are shipped knocked down (they will require some assembly), unless quoted otherwise. While we make every effort to keep cost under control, at times market forces beyond our control can result in pricing changes. Therefore we must reserve the right to change pricing without notice.

Cancellations: Due to the possibility that expenses associated with an order may have already been incurred Kay Park Recreation must approve all cancellations of orders. Cancellation fees may apply.

Returns: Returns can be made only with the consent of Kay Park Recreation. Return fees and freight charges may apply.

Freight Charges: Are determined by the carrier. Kay Park Recreation can prepay and add to invoice. Most items are shipped knocked down to reduce freight costs. Typically some assembly may be required. Please see "Delivery" statement below.

Shipments: Made the way considered the most economical and practical unless specified routing instructions are given on the order, in which case we will do our best to follow routing guides. Shipments are also governed by ICC Regulations.

Delay in Transit: Kay Park Recreation is not responsible for delays in transit and such delays do not alter our invoicing terms. If your order does not reach you within a reasonable time after being advised the order has shipped, Kay Park Recreation will track the shipment immediately upon request.

Loss or Damage in Transit: Kay Park Recreation is released of all responsibility for loss or damage in transit by the bill of lading, which is our receipt from the carrier that the shipment was complete and in good condition. This bill of lading is forwarded to you at the time of shipment and should be checked carefully with the shipment when received by the consignee. Any shortage or damage must be noted and signed for by the delivering carrier.

**Delivery:** Items shipped by common carrier will be delivered curbside at the address specified on the order. The carrier is not responsible for unloading. Your location must be accessible to a large freight truck. Residential delivery, lift gate service, and call-ahead delivery are available at an additional charge and must be specified at the time of the order.

**Specifications:** Kay Park Recreation has a policy of continuous improvement and reserves the right to discontinue or change specifications without notice. *Weights:* All weights are approximate.

### Our Guarantee:

Kay Park guarantees all materials and workmanship (except labor and transportation) for one year, excluding vandalism, misuse, and acts of God. Claim for defects must be filed within one year, accompanied by copy of original invoice or invoice number.

### Quick Ship Symbol



Look for this symbol to indicate Quick Ship items. Quick Ship items will ship in 10 business days from receipt of order. For quantities above 4 call for lead-time.



#### 2 Day Shipping

Look for this symbol to indicate 2 day shipping items. For quantities up to approximately 4 only. Inquire about larger quantities.

Customer ID

Promo ID



Please forward to the proper department if this catalog has reached you in error.







